Attachment A

36 Attachment DD – Rules to Allocate the Cost of NY Transco LLC Transmission Facilities and Formula Rates

## 36.1 Overview

## 36.1.1 Cost Allocation

The purpose of Section 36.2 is to provide for the allocation of costs to be recovered through the Transco Facilities Charge ("TFC") described in Section 6.13 of Schedule 13 of the ISO OATT for the following New York Transco, LLC ("NY Transco") projects:

- The projects approved by the New York Public Service Commission on November 4, 2013, in Case No. 12-E-0503 (the "Transmission Owner Transmission Solutions" or "TOTS" projects): (1) the Second Ramapo-to-Rock Tavern 345-kV Line Project; (2) the Marcy South Series Compensation and Fraser-to-Coopers Corners Reconductoring Project; and (3) the Staten Island Unbottling Project.<sup>1</sup>[<sup>1</sup> Any costs incurred on the forced cooling portion of the Staten Island Unbottling Project after the date of the Commission's order approving the offer of partial settlement in Docket No. ER15-572-000, issued on March 17, 2016, shall not be recovered through the TFC without further order of the Commission.]
- The Segment B facilities the need for which was determined by the NYPSC on December 17, 2015, in Case No. 12-T-0502 ("AC Public Policy Transmission Need Order") and identified in Appendix A of the AC Public Policy Transmission Need Order, and selected by an ISO Board of Directors' decision and Public Policy Transmission Planning Report issued April 8, 2019 (and identified therein as "Project T019") pursuant to the Public Policy Transmission Planning Process set forth in Section 31.4 of Attachment Y of the ISO OATT, consisting of: (1) the Knickerbocker to Pleasant Valley project; and, (2) if applicable, the Segment B Additions, as defined in the settlement approved by the Federal Energy

Regulatory Commission on November 16, 2017, in Docket No. ER15-572-000, et al. (the "Segment B Facilities").

# **36.1.2** Formula Rates

Section 36.3 provides NY Transco's formula rate and implementation rules for the formula rate to recover costs related to its projects through the TFC.

# 36.2 Attachment 1 to Attachment DD

# 36.2.1 Allocation Tables

# 36.2.1.1 TOTS Projects

## COST ALLOCATION TABLE

Transmission District	Allocation of Project Costs (%)
Consolidated Edison Co. of NY, Inc. Orange and Rockland Utilities, Inc.	63.18
Long Island Power Authority	8.55
Niagara Mohawk Power Corp.	12.16
New York Gas & Electric Corp. Rochester Gas and Electric Corp.	10.12
Central Hudson Gas & Electric Corp.	5.99
New York Power Authority	Load is treated the same as all other load serving entities ("LSE") and NYPA as an LSE will pay the same rate as the LSEs in each transmission district.

# 36.2.1.2 Segment B Facilities

	Load Zone	Allocation of Project Costs (%)				
Upstate	А	2.450				
	В	1.525				
	С	2.525				
	D	0.750				
	E	1.300				
	F	1.950				
Downstate	G	4.425				
	Н	2.300				
	Ι	9.500				
	J	69.675				
	K	3.600				
N	IYCA	100				

## COST ALLOCATION TABLE

- 36.3 Attachment 2 to Attachment DD
- 36.3.1 Formula Rates
  - **36.3.1.1** Rate Formula Template

Rate Formula Template Utilizing FERC Form 1 Data

Projected Annual Transmission Revenue Requirement For the 12 months ended 12/31/\_\_\_\_

New York Transco LLC

Appendix A Main body of the Formula Rate Detail of the Revenue Credits Attachment 1 Attachment 2 Monthly Plant and Accumulated Depreciation balances Attachment 3 Cost Support Detail Attachment 4 Calculations showing the revenue requirement by Investment, including any Incentives, Attachment 5 Cost of Debt should Construction Financing be Obtained Attachment 6a and 6b Detail of the Accumulated Deferred Income Tax Balances Attachment 7 and 7a True-Up calculations Attachment 8 True-Up for the Construction Financing calculations in Attachment 5 **Depreciation Rates** Attachment 9 Workpapers Attachment 10

## Appendix A Page 1 of 5

	Formula Rate - Non-Levelized		Rate Formula Template Utilizing FERC Form 1 Data			Proj	jected Anni	ual Transmission Revenue Requirement For the 12 months ended 12/31/
			New York Transco LLC					
			(1)		(2)	(3)		
Line No.						Allocate Amour		
1	GROSS REVENUE REQUIREMENT	(line 74)			12 months	\$	-	
2	REVENUE CREDITS Total Revenue Credits	Attachment 1, line 6	Total	TP	Allocator 1.0000		-	
3	Net Revenue Requirement	(line 1 minus line 2)						
4	True-up Adjustment	Attachment 7	-	DA	1.00000		-	
5	NET ADJUSTED REVENUE REQUIREMENT	(line 3 plus line 4)				\$	-	

# Appendix A Page 2 of 5

## Formula Rate - Non-Levelized

	Formula Rate - Non-Levelized		Rate Formula Template Utilizing FERC Form 1 Data				For the 12 months ended 12/3
			New York Transco LLC				
	(1)	(2)	(3)	(4	)	(5)	
		Form No. 1	0			Transmission	
_ine No.	RATE BASE:	Page, Line, Col.	Company Total	Allocat	tor	(Col 3 times Col 4)	
NU.	KATE DASE.						
	GROSS PLANT IN SERVICE (Note M)						
6	Production	(Attach 2, line 75)	-	NA	-	-	
7	Transmission	(Attach 2, line 15)	-	TP	1.0000	-	
8	Distribution	(Attach 2, line 30)	-	NA			
9	General & Intangible	(Attach 2, lines 45 & 60)	-	W/S		-	
10	TOTAL GROSS PLANT (sum lines 6-9)	(GP=1 if plant =0)	-	GP=	-	-	
11	ACCUMULATED DEPRECIATION & AMORTIZ	ATION (Note M)					
12	Production	(Attach 2, line 151)	-	NA	-	-	
13	Transmission	(Attach 2, line 91)	-	TP	1.0000	-	
14	Distribution	(Attach 2, line 106)	-	NA	-	-	
15	General & Intangible	(Attach 2, lines 121 & 136	-	W/S	-	-	
16	TOTAL ACCUM. DEPRECIATION (sum lines 12	2-15)	-			-	
17	NET PLANT IN SERVICE						
18	Production	(line 6- line 12)	-			-	
19	Transmission	(line 7- line 13)	-			-	
20	Distribution	(line 8- line 14)	-			-	
21	General & Intangible	(line 9- line 15)	-			-	
22	TOTAL NET PLANT (sum lines 18-21)	(NP=1 if plant =0)	-	NP=	-	-	
23	ADJUSTMENTS TO RATE BASE (Note A)						
24	ADIT	(Attach 6a, line 9)		TP	1.0000		
24a	Deficient (Excess) ADIT	(Attach 11, line 14)	-	TP	1.0000		
25	Account No. 255 (enter negative) (Note F)	(Attach 3, line 153)		NP	-		
26	CWIP	(Attach 10)		DA			
27	Unfunded Reserves (enter negative)	(Attach 3, line 170a)	-	DA	1.0000		
28	Unamortized Regulatory Assets	(Attach 10) (Note L)	-	DA	1.0000	-	
29	Unamortized Abandoned Plant	(Attach 10) (Note K)		DA	1.0000		
30	TOTAL ADJUSTMENTS (sum lines 24-29)		-			-	
31	LAND HELD FOR FUTURE USE	Attachment 10		TP	1.0000		

32	WORKING CAPITAL (Note C)					
33	CWC	calculated (1/8 * Line 45)	-			-
34	Materials & Supplies (Note B)	(Attach 3, line 189)	-	TP	1.0000	-
35	Prepayments (Account 165 - Note C)	(Attach 3, line 170)	-	GP	-	
36	TOTAL WORKING CAPITAL (sum lines 33-35)		-			-
37	RATE BASE (sum lines 22, 30, 31, & 36)		-			-

Appendix A Page 3 of 5

For the 12 months ended 12/31/\_\_\_\_

## Formula Rate - Non-Levelized

## Rate Formula Template Utilizing FERC Form 1 Data

			New York Transco LL			
	(1)	(2)	(3)		(4)	(5)
		Form No. 1 Page, Line, Col.	Company Total	Allo	cator	Transmission (Col 3 times Col 4)
38 39	O&M Transmission	321.112.b	-	TP=	1.0000	-
40 41 42 43 44 44a 44b 44c 45	Less Accounts 565, 561 and 561.1 to 561.8 A&G Less EPRI & Reg. Comm. Exp. & Other Ad. Plus Transmission Related Reg. Comm. Exp. PBOP expense adjustment Less Account 566 Amortization of Regulatory Assets Account 566 excluding amort. of Reg Assets TOTAL O&M (sum lines 39, 41, 43, 44, 44b, 44c	321.96.b & 84.b to 92.b 323.197.b (Note D & Attach 3, line 171) (Note D & Attach 3, line 172) (Attach 3, line 243) 321.97.b (Attach 10, line 2) (line 444 less line 44b) less lines 40 & 42, 44a) (Note D)	- - - - - - - -	TP= W/S DA TP= TP= DA DA DA	1.0000 - 1.0000 1.0000 - -	
46 47 48 49 50	DEPRECIATION EXPENSE Transmission General and Intangible <u>Amoritization of Abandoned Plant</u> TOTAL DEPRECIATION (Sum lines 47-49)	336.7.f (Note M) 336.1.f + 336.10.f (Note M) (Attach 3, line 155) (Note K)	- - -	TP W/S DA	1.0000 - 1.0000	:
51 52 53 54 55 56 57 58 59	TAXES OTHER THAN INCOME TAXES (Note E) LABOR RELATED Payroll Highway and vehicle PLANT RELATED Property Gross Receipts Other TOTAL OTHER TAXES (sum lines 53-58)	263i (enter FN1 line #) 263i (enter FN1 line #) 263i (enter FN1 line #) 263i (enter FN1 line #) 263i (enter FN1 line #)			- - - -	
60 61 62 63 64 65 66	$\label{eq:intermediate} \begin{array}{l} \text{INCOME TAXES} \\ T=1 \cdot \{ [(1 - \text{SIT})^* (1 - \text{FIT})] / (1 - \text{SIT}^* \text{FIT}^* p)) \} \\ \text{CIT}=(T/1-T)^* (1-(WCLTD/R)) = \\ \text{where WCLTD}=(line 91) \text{ and } R= (line 94) \\ \text{and FIT, SIT, p, & a rare as given in footnote F} \\ 1 / (1 - T) = (T from line 61) \\ \text{Amortized Investment Tax Credit (Attachment 4, line 1) } \end{array}$			- - -		
67 68 68a	Income Tax Calculation = line 62 * line 71 * (1-n) ITC adjustment (line 65 * line 66 * (1-n)) (Excess)/Deficient Deferred Income Tax Adjustme			-	-	-
69	Total Income Taxes	(line 67 plus line 68 plus line 68a)	-			-
70 71	RETURN [ Rate Base (line 37) * Rate of Return (line 94)]			-		-
72	Rev Requirement before Incentive Projects (sum I	ines 45, 50, 59, 69, 71)		-		-
73	Incentive Return and Income Tax on Authorized Pr	ojects (Attach 4, line 67, col h & j)		-	100%	-
74	Total Revenue Requirement (sum lines 72 & 73)			-		-

Appendix A Page 4 of 5

Formula Rate - Non-Levelized

Rate Formula Template Utilizing FERC Form 1 Data

# New York Transco LLC SUPPORTING CALCULATIONS AND NOTES

75 TRANSMISSION PLANT INCLUDED IN RTO RATES

76 77

Total transmission plant (line 7, column 3) Less transmission plant excluded from RTO rates (Note H)

(Attachment 3, line 175)

For the 12 months ended 12/31/\_\_\_\_

-

	78 79	Less transmission plant included in OATT Ancillary Transmission plant included in RTO rates (line 76 le		(Attachment 3, line 175	5)					-			
82       rown 1 Reference       \$       TP       Allocation         84       Production       354.20.b       -       0.00       -         84       Transmission       354.21.b       -       1.00       -         85       Distribution       354.23.b       -       0.00       -       W&S Allocator         86       Other       354.24.25.6.b       0.00       -       -       -       =       -       =       WS         87       Total (sum lines 83-86) [TP equals 1 if there are no wages & salaries]       -       -       -       =       -       =       WS         88       RETURN (R)       (Note J)       -       -       -       =       -       =       WCLTD         90       Commo Stock       (Attach 3, lines 249 & 270 or Attach 5) (Note G)       -       -       -       -       -       =       WCLTD       -       -       -       -       -       -       -       -       -       -       -       -       -       -       -       -       -       -       -       -       -       -       -       -       -       -       -       -       -       -       -	80	Percentage of transmission plant included in RTO Rates (line 79 divided by line 76) [If line 76 equal zero, enter 1) TP= 1.0000											
84       Transmission       354,21,b       100       -         85       Distribution       354,23,b       0,00       -       W&S Allocator         86       Other       354,24,25,26,b       0,00       -       (§ / Allocation)         87       Total (sum lines 83-86) [TP equals 1 if there are no wages & salaries]       -       -       =       -       =       WS         88       RETURN (R)       (Note J)       -       -       -       =       -       =       WCLTD         91       Long Term Debt       (Attach 3, lines 249 & 270 or Attach 5) (Note G)       -       -       -       -       -       =       -       =       WCLTD         92       Prefered Stock       (Attachment 3, lines 251 & 273)       -       -       -       -       -       -       -       =       -       =       R       RCUTD       -       -       -       -       -       -       -       -       -       -       -       -       -       -       -       -       -       -       -       -       -       -       -       -       -       -       -       -       -       -       -       -       -			Form 1 Reference	\$	TP			Allocation					
1       0.00       -       W&S Allocator         66       Other       354.23,b       0.00       -       (\$ / Allocator)         7       Total (sum lines 83-86) [TP equals 1 if there are no wages & salaries]       -       -       =       -       =       WS         88       RETURN (R)       (Note J)       -       =       -       =       Weighted         90       Long Term Debt       (Attach 3, lines 249 & 270 or Attach 5) (Note G)       -       -       -       =       -       =       WCLTD         91       Long Term Debt       (Attach-3, lines 249 & 270 or Attach 5) (Note G)       -       -       -       =       -       =       WCLTD         92       Prefered Stock       (Attachment 3, lines 251 & 273)       -       -       -       -       =       -       =       -       =       -       =       -       =       -       =       -       =       -       =       -       =       -       =       -       =       -       =       -       =       -       -       -       -       -       -       -       -       =       -       =       -       =       -       =       -	83	Production	354.20.b	-		0.00		-					
85       Distribution       354 23.5       0.00       -       W&S Allocation         86       Other       354 24.25,26.b       0.00       -       (§ / Allocation)         87       Total (sum lines 83-86) [TP equals 1 if there are no wages & salaries]       -       -       =       -       =       WS         88       RETURN (R)       (Note J)       -       =       -       =       Weighted         90       1       Long Term Debt       (Attach 3, lines 249 & 270 or Attach 5) (Note G)       -       -       -       =       Weighted         91       Long Term Debt       (Attachment 3, lines 251 & 273)       -       -       -       -       =       WCLTD         92       Preferred Stock       (Attachment 3, lines 251 & 273)       -       -       9.50%       -       =       -       =       RCUTD       -       =       -       =       RCUTD       -       =       -       =       RCUTD       -       =       -       =       -       =       RCUTD       -       =       -       =       RCUTD       -       =       -       =       RCUTD       -       =       -       =       -       =       RCUTD	84	Transmission	354 21 h			1.00		-					
86       Other       35424,25,26.b       0.00       -       (\$ / Allocation)         87       Total (sum lines 83-86) (TP equals 1 if there are no wages & salaries)       -       =       -       =       WS         88       RETURN (R)       (Note J)       -       =       -       =       WS         91       Long Term Debt       (Attach 3, lines 249 & 270 or Attach 5) (Note G)       -       -       -       =       -       =       Weighted         91       Long Term Debt       (Attachment 4, lines 251 & 273)       -       -       -       -       -       =       -       =       Weighted       -       =       -       =       Weighted       -       -       =       -       =       WCLTD       -       -       -       -       -       -       -       -       -       -       -       -       -       -       -       -       -       -       -       -       -       -       -       -       -       -       -       -       -       -       -       -       -       -       -       -       -       -       -       -       -       -       -       -       -       -<	85	Distribution				0.00		-		W&S Allocator			
88       RETURN (R) (Note J)         90       Isong Term Debt (Attach 3, lines 249 & 270 or Attach 5) (Note G)       Isong Term Debt (Attach 3, lines 251 & 273)       Isong Term Debt (Attach 3, lines 251 & 273)       Isong Term Debt (Attach 3, lines 251 & 273)       Isong Term Debt (Attach 3, lines 251 & 273)       Isong Term Debt (Attach 3, lines 251 & 273)       Isong Term Debt (Attach 3, lines 251 & 273)       Isong Term Debt (Attach 3, lines 251 & 273)       Isong Term Debt (Attach 3, line 257)       Isong Term Debt (Attach 4, lines 66, 66, line (Attach 4, lines 26, 66, line (Attach 4, lines 26, 66, line (Attach 4, line 28))       Isong Term Debt (Attach 4, line 26, 66, line (Attach 4, line 28))       Isong Term Debt (Attach 4, line 28)       Isong Term Debt (Attach 4, line 28, line (Attach 4, line 28, line (Attach 4, line 28, line (Attach 4,				-				-					
99       S       %       Cost       Weighted         90       Preferred Stock       (Attachment 3, lines 251 & 273)       -       -       -       -       -       -       -       -       -       -       -       -       -       -       -       -       -       -       -       -       -       -       -       -       -       -       -       -       -       -       -       -       -       -       -       -       -       -       -       -       -       -       -       -       -       -       -       -       -       -       -       -       -       -       -       -       -       -       -       -       -       -       -       -       -       -       -       -       -       -       -       -       -       -       -       -       -       -       -       -       -       -       -       -       -       -       -       -       -       -       -       -       -       -       -       -       -       -       -       -       -       -       -       -       -       -       -<	87	Total (sum lines 83-86) [TP equals 1 if there are no	wages & salaries]	-				-	=		=	WS	
91       Long Term Debt       (Attach 3, lines 249 & 270 or Attach 5) (Note G)       -       -       -       -       =       =       =       =       =       =       =       =       =       =       =       =       =       =       =       =       =       =       =       =       =       =       =       =       =       =       =       =       =       =       =       =       =       =       =       =       =       =       =       =       =       =       =       =       =       =       =       =       =       =       =       =       =       =       =       =       =       =       =       =       =       =       =       =       =       =       =       =       =       =       =       =       =       =       =       =       =       =       =       =       =       =       =       =       =       =       =       =       =       =       =       =       =       =       =       =       =       =       =       =       =       =       =       =       =       =       =       = <td< td=""><td>89</td><td>RETURN (R) (Note J)</td><td></td><td></td><td>¢</td><td></td><td>0/</td><td></td><td>Cast</td><td></td><td>M/sishesd</td><td></td><td></td></td<>	89	RETURN (R) (Note J)			¢		0/		Cast		M/sishesd		
92       Preferred Stock (Attachment 3, lines 251 & 273)       -       -       -       -       -       -       -       -       -       -       -       -       -       -       -       -       -       -       -       -       -       -       -       -       -       -       -       -       -       -       -       -       -       -       -       -       -       -       -       -       -       -       -       -       -       -       -       -       -       -       -       -       -       -       -       -       -       -       -       -       -       -       -       -       -       -       -       -       -       -       -       -       -       -       -       -       -       -       -       -       -       -       -       -       -       -       -       -       -       -       -       -       -       -       -       -       -       -       -       -       -       -       -       -       -       -       -       -       -       -       -       -       -       -					¢		70		Cost		0		
93       Common Stock (Attachment 3, line 257)       -       -       9.50%       -         94       Total (sum lines 91-93)       -       -       9.50%       -       -         94       Total (sum lines 91-93)       -       -       -       -       -       -         95       Development of Base Carrying charge and Summary of Incentive and Non-Incentive Investments       (a)       (b)       (c)       (c)         Non-incentive Investments from Attachment 4       Source of Total Column       Numbers       Numbers       Numbers       Total         95       Net Transmission Plant in Service (Mote N)       (Line 26)       -       -       -       -         96       CWIP in Rate Base (Line 26)       (Line 29)       -       -       -       -       -         97       Development of Base Carrying charge and Summary of Incentive and Non-Incentive Investments (Sum of lines 95 to 98)       -       -       -       -       -       -       -       -       -       -       -       -       -       -       -       -       -       -       -       -       -       -       -       -       -       -       -       -       -       -       -       -       - <t< td=""><td></td><td></td><td></td><td>5) (Note G)</td><td></td><td>-</td><td>-</td><td></td><td>-</td><td></td><td></td><td>=WCLTD</td><td></td></t<>				5) (Note G)		-	-		-			=WCLTD	
<ul> <li>Jummary and Law (and the problem)</li> <li>Jewelopment of Base Carrying charge and Summary of Incentive and Non-Incentive Investments</li> <li>Source of Total Column</li> <li>Source of Total Column b)</li> <li>CWIP in Rate Base</li> <li>(Line 28)</li> <li>Development of Base Carrying charge and Summary of Incentive Investments (Sum of lines 95 to 98)</li> <li>Return and Taxes</li> <li>(Sum lines 69 &amp; 71)</li> <li>Total Revenue Credits</li> <li>(Line 2)</li> </ul>						-	-		-		-		
a four (charmed b try) <ul> <li>Development of Base Carrying charge and Summary of Incentive Investments</li> <li>Source of Total Column             </li> </ul> <ul> <li>Source of Total Column</li> <li>(a)</li> <li>(b)</li> <li>(c)</li> <li>Non-incentive Investments from Attachment 4, lines 66, 66a, column b)</li> <li>Source of Total Column</li> </ul> <ul> <li>(Note N)</li> <li>Numbers</li> <li>(Note N)</li> <li>Numbers</li> <li>(Note N)</li> <l< td=""><td>93</td><td></td><td>(Attachment 3, line 257)</td><td></td><td></td><td>-</td><td>-</td><td></td><td>9.50%</td><td></td><td>-</td><td></td><td></td></l<></ul>	93		(Attachment 3, line 257)			-	-		9.50%		-		
Non-incentive Investments from Attachment 4       Incentive Investments from Attachment 4       Incentive Investments from Attachment 4       Row Numbers       Total         95       Net Transmission Plant in Service       (Attachment 4, lines 66, 66a, column b)       -       -       -       -       -       -       -       -       -       -       -       -       -       -       -       -       -       -       -       -       -       -       -       -       -       -       -       -       -       -       -       -       -       -       -       -       -       -       -       -       -       -       -       -       -       -       -       -       -       -       -       -       -       -       -       -       -       -       -       -       -       -       -       -       -       -       -       -       -       -       -       -       -       -       -       -       -       -       -       -       -       -       -       -       -       -       -       -       -       -       -       -       -       -       -       -       -       - <td>94</td> <td>Total (sum lines 91-93)</td> <td></td> <td></td> <td></td> <td>-</td> <td></td> <td></td> <td></td> <td></td> <td></td> <td>=R</td> <td></td>	94	Total (sum lines 91-93)				-						=R	
Investments from Attachment 4     Investments from Attachment 4     Investments from Attachment 4     Row Attachment 4     Row Attachment 4     Number or S     Total       96     Number 2     CMUP in Rate Base     (Line 26)     -     -     -     -     -     -     -     -     -     -     -     -     -     -     -     -     -     -     -     -     -     -     -     -     -     -     -     -     -     -     -     -     -     -     -     -     -     -     -     -     -     -     -     -     -     -     -     -     -     -     -     -     -     -     -     -     -     -     -     -     -     -     -     -     -     -     -     -     -     -     -     -     -     -     -     -     -     -     -     -     -     -     -     -     -     -     -     -     -     -     -     -     -     -     -     -     -     -     -     -     -     -     -     -     -     -     -     -     -     -     -     -     -		Development of Base Carrying charge and Summary of I	ncentive and Non-Incentive Investments					(a)		(b)			(c)
Source of Total Column     (Note N)     Numbers     (Note N)     ers     Total       95     Net Transmission Plant in Service     (Attachment 4, lines 66, 66a, column b)     -     -     -     -       96     CWIP in Rate Base     (Line 26)     -     -     -     -       97     Unamortized Abandoned Plant     (Line 29)     -     -     -     -       98     Regularoy Assets     (Line 28)     -     -     -     -       99     Development of Base Carrying charge and Summary of Incentive and Non-Incentive Investments (Sum of lines 95 to 98)     -     -     -       100     Return and Taxes     (Sum lines 69 & 37)     -     -     -     -       101     Total Revenue Credits     (Line 2)     -     -     -     -								Investments from	Row	Investments from			
96     CWIP in Rate Base     (Line 26)       97     Unamortized Abandoned Plant     (Line 29)       98     Regulatory Assets     (Line 28)       99     Development of Base Carrying charge and Summary of Incentive and Non-Incentive Investments (Sum of lines 95 to 98)     -       100     Return and Taxes     (Sum lines 69 & 71)       11     Total Revenue Credits     (Line 2)			Source of Total Column										Total
96     CWIP in Rate Base     (Line 26)       97     Unamortized Abandoned Plant     (Line 29)       98     Regulatory Assets     (Line 28)       99     Development of Base Carrying charge and Summary of Incentive and Non-Incentive Investments (Sum of lines 95 to 98)     -       100     Return and Taxes     (Sum lines 69 & 71)       11     Total Revenue Credits     (Line 2)	05	Not Transmission Plant in Sonvice	(Attachment 4 lines 66 66a colum	nn h)									
97     Unamortized Abandoned Plant     (Line 29)     -       98     Regulatory Assets     (Line 28)     -       99     Development of Base Carrying charge and Summary of Incentive and Non-Incentive Investments (Sum of lines 95 to 98)     -       90     Return and Taxes     (Sum lines 69 & 71)       101     Total Revenue Credits     (Line 2)				11110)									
98     Regulatory Assets     (Line 28)       99     Development of Base Carrying charge and Summary of Incentive and Non-Incentive Investments (Sum of lines 95 to 98)     -       100     Return and Taxes     (Sum lines 69 & 71)       101     Total Revenue Credits     (Line 2)										-			
99     Development of Base Carrying charge and Summary of Incentive and Non-Incentive Investments (Sum of lines 95 to 98)     -       100     Return and Taxes     (Sum lines 69 & 71)       101     Total Revenue Credits     (Line 2)													
100     Return and Taxes     (Sum lines 69 & 71)       101     Total Revenue Credits     (Line 2)				estments (Sum of lines	95 to 98)								
101 Total Revenue Credits (Line 2)				Counter (South of Intes	00 10 00)								
	102		(Line 100 - Line 101)/ Line 99										

Appendix A Page 5 of 5

For the 12 months ended 12/31/\_\_\_\_

SUPPORTING CALCULATIONS AND NOTES Rate Formula Template Utilizing FERC Form 1 Data

New York Transco LLC

General Note: References to pages in this formulary rate are indicated as: (page#, line#, col.#) References to data from FERC Form 1 are indicated as: #.y.x (page, line, column)

Note Letter

Formula Rate - Non-Levelized

- The balances in Accounts 190, 281, 282 and 283, as adjusted by any amounts in contra accounts identified as regulatory assets or liabilities related А to FASB 106 or 109. The formula uses the stated average of the beginning and end of year balances to prorate ADIT to comply with IRS normalization rules. Balance of Account 255 is reduced by prior flow throughs and excluded if the utility chose to utilize amortization of tax credits against taxable income as discussed in Note F Account 281 is not allocated
- Identified in Form 1 as being only transmission related. R
- С Cash Working Capital assigned to transmission is one-eighth of O&M allocated to transmission
- Prepayments are the electric related prepayments booked to Account No. 165 and reported on Pages 110-111 line 57 in the Form 1. D Line 42 removes EPRI Annual Membership Dues listed in Form 1 at 353. f (enter FN1 line

#).

- any EPRI Lobbying expenses included in line 42 of the template and all Regulatory Commission Expenses itemized at 351.h Line 42 removes all advertising included in Account 930.1, except safety, education or out-reach related advertising Line 42 removes all EEI and EPRI research, development and demonstration expenses and NY Transco will not participate in EEI or EPRI. Line 43 reflects all Regulatory Commission Expenses directly related to transmission service, RTO filings, or transmission siting itemized at 351.h
- Line 38 or Line 41 and thus Line 45 shall include any NYISO charges other than penalties, including but not limited to
- administrative costs. E Includes only FICA, unemployment, highway, property, gross receipts, and other assessments

charged in the current year.

Taxes related to income are excluded. Gross receipts taxes are not included in transmission revenue requirement in the Rate Formula Template, since they are recovered elsewhere.

- The currently effective income tax rate, where EIT is the Federal income tax rate. SIT is the State income tax rate, and n = "the percentage of federal income tax deductible for state income taxes". If the utility is taxed in more than one state it must attach a work paper showing the name of each state and how the blended or composite SIT was developed. Furthermore, a utility that elected to utilize amortization of tax credits against taxable income, rather than book tax credits to Account No. 255 and reduce rate base. multiplied by (1/1-T)
  - Inputs Required:

	FIT =	-	
	SIT=	-	(State Income Tax Rate or Composite SIT from Attach 3)
	p =	-	(percent of federal income tax deductible for state purposes)
	n=	-	(not for profit entity ownership percentage)
ections	and True-Up Adjustments) the statu	tory income tax rates utiliz	zed in the Formula Rate shall reflect the weighted average rates

For each Rate Year (including both Annual Projections actually in effect during the Rate Year. For example, if the statutory tax rate is 10% from January 1 through June 30, and 5% from July 1 through December 31, such rates would be weighted 181/365 and 184/365, respectively, for a non-leap year.

- G The cost of debt is determined using the internal rate of return methodology shown on Attachment 5 once project financing is obtained. Prior to obtaining project financing, an interest rate of 3.85% from Table 4 of Attachment 5 will be used and will not be trued up. Attachment 5 contains an estimate of the internal rate of retur methodology; the methodology will be applied to actual amounts for use in Appendix A.
- After the completion of construction, the cost of debt will be calculated pursuant to Attachment 3 н Removes dollar amount of transmission plant included in the development of OATT ancillary services rates and generation step-up facilities, which are deemed to included in OATT ancillary services. For these purposes, generation step-up facilities are those facilities at a generator substation on which there is no through-flow when the generator is shut down.
- T Enter dollar amounts
- ROE will be supported in the original filing and no change in ROE may be made absent a filing with FERC under FPA Section 205 or 206. .1
- The capital structure will be the actual capital structure up to 53% equity. Lines 93 will be capped at 53% equity. If the actual equity ratio exceeds 53%, the common stock ratio will be reset to 53% and the debt ratio will be equal to 1 minus sum of the preferred stock ratio and common stock ratio.
- Unamortized Abandoned Plant and Amortization of Abandoned Plant will be zero until the Commission accepts or approves recovery of the cost of abandoned plant. Company must submit a Section 205 filing to recover the cost of к bandoned plant. Any such filing to recover the cost of an abandoned plant term shall be made no later than 180 days after the date that company formally declares such plant item abandoned Unamortized Regulatory Assets, consisting of all expenses incurred but not included in CWIP prior to the date the rate is charged to customers, is included at line 28
- L
- Carrying costs equal to the weighted cost of capital on the balance of the regulatory asset will accrue until the rate is charged to customers м
- Balances exclude Asset Retirement Costs
- N Non-incentive investments are investments without ROE incentives and incentive investments are investments with ROE incentives

0 Upon enactment of changes in tax law, income tax rates (including changes in apportionment) and other actions taken by a taxing authority, deferred taxes are re-measured and adjusted in the Company's books of account, resulting in excess or deficient accumulated deferred taxes. Such excess or deficient deferred taxes attributed to the transmission function will be based upon tax records and calculated in the calendar year in which the excess or deficient amount was measured and recorded for financial reporting purposes.

## Attachment 1 - Revenue Credit Workpaper\* New York Transco LLC

Account 454 - Rent from Electric Property (300.19.b)	Notes 1 & 3	
1 Rent from FERC Form No. 1		-
Account 456 (including 456.1) (300.21.b and 300.22.b)	Notes 1 & 3	
2 Other Electric Revenues (Note 2)		-
3 Professional Services		-
4 Revenues from Directly Assigned Transmission Facility Charges (Note 2)		-
5 Rent or Attachment Fees associated with Transmission Facilities		-
6 Total Revenue Credits	Sum lines 2-5 + line 1	-

Note 1 All revenues booked to Account 454 that are derived from cost items classified as transmission-related will be included as a revenue credit. All revenues booked to Account 456 (includes 456.1) that are derived from cost items classified as transmission-related, and are not derived from rates under this transmission formula rate will be included as a revenue credit. Work papers will be included to properly classify revenues booked to these accounts to the transmission function. A breakdown of all Account 454 revenues by subaccount will be provided below, and will be used to derive the proper calculation of revenue credits. A breakdown of all Account 456 revenues by subaccount and customer will be provided and tabulated below, and will be used to develop the proper calculation of revenue credits.

Note 2

If the facilities associated with the revenues are not included in the formula, the revenue is shown below, but not included in the total above and explained in the Attachment 3.

## Note 3 All Account 454 and 456 Revenues must be itemized below

Line No.					
1	Account 456	<u>TOTAL</u>	NY-ISO	Other 1	Other 2
1a	Transmission Service	-	-	-	-
		-	-	-	-
1x	Trans. Fac. Charge	-	-	-	-
2	Trans Studies	-	-	-	-
3	Total	-	-	-	-
4	Less:				
5	Revenue for Demands in Divisor	-	-	-	-
6	Sub Total Revenue Credit	-	-	-	-
7	Prior Period Adjustments	-	-	-	-
8	Total	-	-	-	-
9	Account 454	\$			
9a	Joint pole attachments - telephone	-			
9b	Joint pole attachments - cable	-			
9c	Underground rentals	-			
9d	Transmission tower wireless rentals	-			
9e	Misc non-transmission rentals	-			
9f		-			
9g		-			
9x		-			
10	Total	-			

## Attachment 2 - Cost Support New York Transco LLC

## Plant in Service Worksheet

1	Calculation of Transmission Plant In Service	Source (Less ARO, see Note M)	Year	Balance
2	December	p206.58.b	2016	-
3	January	company records	2016	-
4	February	company records	2016	-
5	March	company records	2016	-
6	April	company records	2016	-
7	Мау	company records	2016	-
8	June	company records	2015	-
9	July	company records	2016	-
10	August	company records	2016	-
11	September	company records	2016	-
12	October	company records	2016	-
13	November	company records	2016	-
14	December	p207.58.g	2016	-
15	Transmission Plant In Service	(sum lines 2-14) /13		-
16	Calculation of Distribution Plant In Service	Source (Less ARO, see Note M)		
17	December	p206.75.b	2016	-
18	January	company records	2016	-
19	February	company records	2016	-
20	March	company records	2016	-
21	April	company records	2016	-
22	Мау	company records	2016	-
23	June	company records	2016	-
24	July	company records	2016	-
25	August	company records	2016	-
26	September	company records	2016	-
27	October	company records	2016	-
28	November	company records	2016	-
29	December	p207.75.g	2016	-
30	Distribution Plant In Service	(sum lines 17-29) /13		-
31	Calculation of Intangible Plant In Service	Source (Less ARO, see Note M)		

32	December	p204.5.b	2016		<u>.</u>	
33	January	company records	2016		<u>-</u>	
34	February	company records	2016		<u>.</u>	
35	March	company records	2016		<u>_</u>	
36	April	company records	2016		<u>-</u>	
37	Мау	company records	2016		<u>.</u>	
38	June	company records	2016		<u>-</u>	
39	July	company records	2016		<u>_</u>	
40	August	company records	2016		<u>-</u>	
41	September	company records	2016	-	<u>-</u>	
42	October	company records	2016	-	<u>-</u>	
43	November	company records	2016	-	-	
44	December	p205.5.g	2016	-	-	
45	Intangible Plant In Service	(sum lines 32-44) /13		-	-	
46	Calculation of General Plant In Service	Source (Less ARO, see Note M)				
47	December	p206.99.b	2016	-		
48	January	company records	2016	-		
49	February	company records	2016	-		
50	March	company records	2016	-		
51	April	company records	2016	-		
52	Мау	company records	2016	-		
53	June	company records	2016	-		
54	July	company records	2016	-		
55	August	company records	2016	-		
56	September	company records	2016	-		
57	October	company records	2016	-		
58	November	company records	2016	-		
59	December	p207.99.g	2016	-		
60	General Plant In Service	(sum lines 47-59) /13		-		
61	Calculation of Production Plant In Service	Source (Less ARO, see Note M)				
62	December	p204.46b	2016	-		
63	January	company records	2016	-		
64	February	company records	2016	-		
65	March	company records	2016	-		
66	April	company records	2016	-		
67	May	company records	2016	-		
68	June	company records	2016	-		
69	July	company records	2016	-		

70	A secol		0010	
70 74	August	company records	2016 2016	-
71 70	September	company records		-
72 72	October	company records	2016	-
73	November	company records	2016	-
74 75	December	p205.46.g	2016	-
75	Production Plant In Service	(sum lines 62-74) /13		-
76	Total Plant In Service	(sum lines 15, 30, 45, 60, & 75)		-
Accumu	lated Depreciation Worksheet			
77	Calculation of Transmission Accumulated Depreciation	Source (Less ARO, see Note M)	Year	Balance
78	December	Prior year p219.25.b	2016	-
79	January	company records	2016	-
80	February	company records	2016	-
81	March	company records	2016	-
82	April	company records	2016	-
83	Мау	company records	2016	-
84	June	company records	2016	-
85	July	company records	2016	-
86	August	company records	2016	-
87	September	company records	2016	-
88	October	company records	2016	-
89	November	company records	2016	-
90	December	p219.25.b	2016	-
91	Transmission Accumulated Depreciation	(sum lines 78-90) /13		-
92	Calculation of Distribution Accumulated Depreciation	Source (Less ARO, see Note M)		
93	December	Prior year p219.26.b	2016	-
94	January	company records	2016	-
95	February	company records	2016	-
96	March	company records	2016	-
97	April	company records	2016	-
98	Мау	company records	2016	-
99	June	company records	2016	-
100	July	company records	2016	-
	outy	1, ,		
101 102	August September	company records	2016 2016	-

103	October	company records	2016	-	
104	November	company records	2016	_	
105	December	p219.26.b	2016	_	
106	Distribution Accumulated Depreciation	(sum lines 93-105) /13		-	
100					Amount of
107	Calculation of Intangible Accumulated Amortization	Source (Less ARO, see Note M)			Transmission CIACs
108	December	Prior year p200.21.c	2016	-	-
109	January	company records	2016	-	-
110	February	company records	2016	-	-
111	March	company records	2016	-	-
112	April	company records	2016	-	-
113	Мау	company records	2016	-	-
114	June	company records	2016	-	-
115	July	company records	2016	-	-
116	August	company records	2016	-	-
117	September	company records	2016	-	-
118	October	company records	2016	-	-
119	November	company records	2016	-	-
120	December	p200.21.c	2016	-	-
121	Accumulated Intangible Amortization	(sum lines 108-120) /13		-	-
122	Calculation of General Accumulated Depreciation	Source (Less ARO, see Note M)			
123	December	Prior year p219.28.b	2016	-	
124	January	company records	2016	-	
125	February	company records	2016	-	
126	March	company records	2016	-	
127	April	company records	2016	-	
128	Мау	company records	2016	-	
129	June	company records	2016	-	
130	July	company records	2016	-	
131	August	company records	2016	-	
132	September	company records	2016	-	
133	October	company records	2016	-	
134	November	company records	2016	-	
135	December	p219.28.b	2016	-	
136	Accumulated General Depreciation	(sum lines 123-135) /13		-	
137	Calculation of Production Accumulated Depreciation	Source (Less ARO, see Note M)			
138	December	p219.20:24.b (prior year)	2016	-	
139	January	company records	2016	-	
	-				-

140	February	company records	2016	-
141	March	company records	2016	-
142	April	company records	2016	-
143	Мау	company records	2016	-
144	June	company records	2016	-
145	July	company records	2016	-
146	August	company records	2016	-
147	September	company records	2016	-
148	October	company records	2016	-
149	November	company records	2016	-
150	December	p219.20 thru 219.24.b	2016	-
151	Production Accumulated Depreciation	(sum lines 138-150) /13		-
152	Total Accumulated Depreciation and Amortization	(sum lines 91, 106, 121, 136, &	. 151)	-

## Attachment 3 - Cost Support New York Transco LLC

							Details
bering co	ontinues from Attachment 2		Beginning of Year	End of Year	Average Balance		
3	Account No. 255 (enter negative from FERC Form No. 1)	266.8 and 267.8	-	-	-		
4	Unamortized Abandoned Plant	Attachment 10, line 4, col. (y)			-		
	recovery of abandoned plant requires a FERC order approving the	amount and recovery period)				Amortization Expense	
5 A	Amortization of Abandoned Plant	Attachment 10, line 4, col. (h)				-	
-							
6	Prepayments (Account 165)						
_	(Prepayments exclude Prepaid Pension Assets)		Year	Balance			
7 [	December	111.57.d	-	-			
<sup>8</sup> J	January	company records	-	-			
	February	company records	-	-			
	March	company records	-	-			
i1 _∠	April	company records	-	-			
2 N	May	company records	-	-			
	June	company records	-	-			
<sup>i4</sup> J	July	company records	-	-			
	August	company records	-	-			
	September	company records	-	-			
	Dctober	company records	-	-			
	November	company records	-	-			
	December	111.57.c		-			
0 6	Prepayments	(sum lines 157-169) /13		-			

## Reserves

170a		(b)	(c)	(d)	(e)	(1)	(g)	(h)
				Enter 1 if NOT in a	Enter 1 if the accrual account	Enter the percentage paid		
			Amount	trust or reserved account, enter zero (0) if included in a trust or reserved account	is included in the formula rate, enter (0) if O if the accrual account is NOT included in the formula rate	for by customers, 1 less the percent associated with an offsetting liability on the balance sheet	Allocation (Plant or Labor Allocator)	Amount Allocated, col. c x col. d x col. e x col. f x col. g
	Reserve 1		-	-	-	-	-	-
	Reserve 2		-	-	-	-	-	-
	Reserve 3		-	-	-	-	-	-
	Reserve 4		-	-	-	-	-	-
			-	-	-	-	-	-
			-	-	-	-	-	-
	Total							-

All unfunded reserves will be listed above, specifically including (but not limited to) all subaccounts for FERC Account Nos. 228.1 through 228.4. "Unfunded reserve" is defined as an accrued balance (1) created and increased by debiting an expense which is included in this formula rate (column (e), using the same allocator in column (g) as used in the formula to allocate the amounts in the corresponding expense account) (2) in advance of an anticipated expenditure related to that expense (3) that is not deposited in a restricted account (e.g., set aside in an escrow account, see column (d)) with the earnings thereon retained within that account. Where a given reserve is only partially funded through accruals collected from customers, only the balance funded by customer collections shall serve as a rate base credit, see column (f). The source of monthly balance data is company records.

EPRI Dues Cost Support

EPRI & EEI Costs to be Excluded

Details

## Allocated General & Common Expenses

Allocated General & Common Expenses		
	EPRI Dues	
171 EPRI and EEI Dues to be excluded from the formula rate	p353f (enter FN1 line #)	

## Regulatory Expense Related to Transmission Cost Support

Directly Assigned A&G		Form 1 Amount	Related	Other	Details*	
172 Regulatory Commission Exp Account 928	p323.189.b	- insert case specific deta	-	-		

## Multi-state Workpaper

		New York	State 2	State 3	State 4	State 5	Weighed Average
In	come Tax Rates						
	Weighting	1					
173	SIT=State Income Tax Rate or Composite	0.0710					0.07
	Multiple state rates are weighted based on the state apportionment factors on the state income tax returns and the number of days in the year that the rate	tes are effective (see Note F	F)				

## Safety Related and Education and Out Reach Cost Support

	Form 1 Amount	Safety Related, Education, Siting & Outreach Related	Other	Details
Directly Assigned A&G				
174 General Advertising Exp Account 930.1	company records		-	
Safety advertising consists of any advertising whose primary purpose is to educate the Education advertising consists of any advertising whose primary purpose is to educate Outreach advertising consists of advertising whose primary purpose is to attract the atter Siting advertising consists of advertising whose primary purpose is to inform the recipier Lobbying expenses are not allowed to be included in account 930.1	e recipient as about transmission related facts or issues ntion of the recipient about a transmission related issue			

## Excluded Plant Cost Support

		Transmission plant	
		included in OATT	
	Excluded	Ancillary Services	
	Transmission	and not otherwise	
	Facilities	excluded	Description of the Facilities
Adjustment to Remove Revenue Requirements Associated with Excluded Transmission Facilities			
175 Excluded Transmission Facilities	-	-	General Description of the Facilities
	A worksheet will be p	rovided if there are ever a	ny excluded transmission plant or transmission plant in OATT Ancillary Services
			Add more lines if necessary

## Materials & Supplies

			Staraa Evaanaa Ta	nomiacian Matariala 9		
			Stores Expense 1 ra	ansmission Materials & c	Construction Materials	
	Note: for the projection, the prior year's actual balances will be used		Undistributed	Supplies	& Supplies	Total
	Form No.1 page		p227.16	p227.8	p227.5	
176	December	Column b	-	-	-	-
177	January	Company Records	-	-	-	-
178	February	Company Records	-	-	-	-
179	March	Company Records	-	-	-	-
180	April	Company Records	-	-	-	-
181	May	Company Records	-	-	-	-

182 June

Company Records - - -

183	July	Company Records	•	-	-	-	1
184	August	Company Records		-	-	-	
185	September	Company Records	-	-	-	-	
186	October	Company Records	-	-	-	-	
187	November	Company Records		-	-	-	
188	December	Column c	•	-	-	-	
189	Average					-	

PBOPs

PBOPs			
103			
190	<u>ConEd</u>		
191	Total PBOP expenses		\$ (8,800,000)
192	Labor dollars		\$ 1,444,841,000
193	Cost per labor dollar		\$ (0.0061)
194	labor (labor not capitalized) current year	Company Records	-
194	PBOP Expense for current year	Company Records	
196	PBOP Expense in Account 926 for current year	Company Records	-
197	PBOP Adjustment for Appendix A, Line 44	eempany recorde	
198	Lines 191-193 cannot change absent approval or acceptance by FERC in a separate proceeding.		
198	<u>NiMo</u>		
199	Total PBOP expenses		\$ 70,883,643
200	Labor dollars		\$ 313,713,746
201	Cost per labor dollar		\$ 0.2260
202	labor (labor not capitalized) current year	Company Records	-
202	PBOP Expense for current year		
204	PBOP Expense in Account 926 for current year	Company Records	-
205	PBOP Adjustment for Appendix A, Line 44	· · · / · · · ·	-
206	Lines 199-201 cannot change absent approval or acceptance by FERC in a separate proceeding.		
207	NYSEG		
208	Total PBOP expenses		\$ 2,057,829
209	Labor dollars		\$ 187,586,000
210	Cost per labor dollar		\$ 0.0110
211	labor (labor not capitalized) current year	Company Records	
211	PBOP Expense for current year	Company Records	
212	PBOP Expense in Account 926 for current year	Company Records	-
214	PBOP Adjustment for Appendix A, Line 44	Sompany Roooldo	-
215	Lines 208-210 cannot change absent approval or acceptance by FERC in a separate proceeding.		
216	RGE		
217	Total PBOP expenses		\$ 3,561,081
218	Labor dollars		\$ 79,625,000
219	Cost per labor dollar		\$ 0.0447
220	labor (labor not capitalized) current year	Company Records	-
221	PBOP Expense for current year	2011/2011/20100000	-
222	PBOP Expense in Account 926 for current year	Company Records	-
	· · · · · · · · · · · · · · · · · · ·		

223 224 PBOP Adjustment for Appendix A, Line 44 Lines 217-219 cannot change absent approval or acceptance by FERC in a separate proceeding.

-

225 226	CHG&E Total PBOP expenses		\$	(3,863,900)
227 228	Labor dollars Cost per labor dollar		\$	108,206,368 (0.0357)
			Ψ	(0.0007)
229	labor (labor not capitalized) current year	Company Records		-
230	PBOP Expense for current year			-
231	PBOP Expense in Account 926 for current year	Company Records		-
232	PBOP Adjustment for Appendix A, Line 44			-
233	Lines 226-228 cannot change absent approval or acceptance by FERC in a separate proceeding.			
004				
234	New York Transco LLC		•	
235	Total PBOP expenses		\$	-
236	Labor dollars		\$	-
237	Cost per labor dollar	O D		\$0.000
238 239	labor (labor not capitalized) current year	Company Records		-
	PBOP Expense for current year	Company Decordo		-
240	PBOP Expense in Account 926 for current year	Company Records		-
241	PBOP Adjustment for Appendix A, Line 44			-
242	Lines 235-237 cannot change absent approval or acceptance by FERC in a separate proceeding.			

-

243 PBOP expense adjustment

(sum lines 197, 214, 205, 223, 232, & 241)

#### Attachment 3 - Cost Support New York Transco LLC

ine No.	Description	Form No.1 Reference	December	Januarv	February	March	April	Mav	June	July	August	September	October	November	December	13 Month Avg
	Description	Reference	Col. (a)	Col. (b)	Col. (c)	Col. (d)	Col. (e)	Col. (f)	Col. (a)	Col. (h)	Col. (i)	Col. (i)	Col. (k)	Col. (I)	Col. (m)	Col. (n)
244	Long Term Debt:															
245 246	Acct 221 Bonds	112.18.c,d														
246 247	Acct 223 Advances from Assoc. Companies	112.20.c,d 112.21.c.d														
247 248	Acct 224 Other Long Term Debt Less Acct 222 Reacquired Debt	112.21.c,d 112.19 c, d enter negative														
248 249	Total Long Term Debt	Sum Lines 244 - 248		-	-		-									
249 250	Total Long Term Liebt	Sum Lines 244 - 248		•	-									-	-	
250 251	Preferred Stock (1)	112.3.c,d									-					
52	Pleiened Stock (1)	112.3.C,U	· ·									-				
252	Common Equity- Per Books	112.16.c.d														
253 254	Less Acct 204 Preferred Stock	112.16.C,d 112.3.c.d														
255	Less Acct 219 Accum Other Compre. Income	112.3.c,d														
:00	Less Acct 216 Accum Other Compre. Income Less Acct 216.1 Unappropriated Undistributed	112.13.c,d														
256	Subsidiary Earnings	112.12.c,d	· ·	• • •						· · ·	· ·					
57	Adjusted Common Equity	Ln 253 - 254 - 255 - 256				-								-		
258																
259	Total (Line 249 plus Line 251 plus Line 257)				-	-	-	-				-		-		
260 261	Cost of Debt															
262	Acct 427 Interest on Long Term Debt	117.62.c														
163	Acct 428 Amortization of Debt Discount and Expense	117.63.c														
264	Act 428.1 Amortization of Loss on Reacquired Debt	117.64.c														
-04	Acct 430 Interest on Debt to Assoc. Companies (LTD	117.04.0														
265	portion only) (2)	117.67.c														
200	parton any (2)	111.01.0														
266	Less: Acct 429 Amort of Premium on Debt	117.65.c enter negative														
67	Less: Acct 429.1 Amort of Gain on	117.66.c enter negative														
68	Total Interest Expense	Sum Lines 262 - 267														
69 70																
270	Average Cost of Debt (Line 268 / Line 249)													ļ		
72	Cost of Preferred Stock															
73	Preferred Stock Dividends	118.29.c														
273																

Note 1. If and when the Company issues proferred stock, footnote will indicate the authorizing regulatory agency, the docksticases Note 2. Interest on Debt to Associated Companies (FERC 430) will be populated with interest related to Long-Term Debt only.

COST OF CAPITAL

Project Worksheet Attachment 4			Rate Formula Utilizing Append		For the 12 months ended 12/3
These amounts are the	calcuate that additional revenue requirement for 100 basis in used to caluate the actual increase in revenue in the ta is point calulations do not presume any particular incentiv	ble below (starting or	line 66) associated with	the actual incentive autho	
			New York Tran		
e ROE and Income Taxes C	Carrying Charge		Allocato	-	Result
1 Rate Base			Anocato		Kesui
2 BASE RETURN CALCU	JLATION:				
		\$	%	Cost	Weighted
3 Long Term Debt	(Appendix A, Line 91)	-	0%	0.00%	0.00%
4 Preferred Stock	(Appendix A, Line 92)	-	0%	0.00%	0.00%
5 Common Stock	(Appendix A, Line 93)	-	0%	9.50%	0.00%
6 Total (sum lines 3-5)		-			0.00%
7 Return multiplied by Rate	Base (line 1 * line 6)				
8 INCOME TAXES					
	- FIT)] / (1 - SIT * FIT * p)} = (Appendix A, line 61)	-			
10 CIT=(T/1-T) * (1-(W		-			
	ne 3) and R= (line 6)				
	re as given in footnote F on Appendix A.				
13 1/(1 - T) = (T from		-			
14 Amortized Investment 1	ax Credit (266.8f) (enter negative)	-			
15 Income Tax Calculation	a = line 10 * line 7 * (1-n)				
16 ITC adjustment (line 13		-	NP	-	
17 Total Income Taxes	(line 15 plus line 16)	-			
18 Base Return and Income	Taxes		Sum lines 7 and 17		
19 Rate Base			Line 1		
20 Return and Income Taxes	at Base ROE		Line 18 / line 19		
asis Point Incentive ROE and	Income Taxes Carrying Charge				Attachment 4
01 D . D					Result
21 Rate Base					
22 100 Basis Point Incentive	Return impact on				
		\$	%	Cost	Weighted
23 Long Term Debt	(line 3)	-	0%	0.00%	-
24 Preferred Stock 25 Common Stock	(line 4) (line 5 plus 100 basis points)	-	0% 0%	0.00% 10.50%	-
	(line 5 plus 100 basis points)		0%	10.30%	
26 Total (sum lines 24-26) 27 100 Basis Point Incentive	Return multiplied by Rate Base (line 21 * line 26)	-			-
	•				
28 INCOME TAXES 29 T=1 - {[(1 - SIT) * (1					
29 1=1 - {[[(1 - SI1) * (1 30 CIT=(T/1-T) * (1-(W)	- FIT)] / (1 - SIT * FIT * p)} = (Appendix A, line 61)	-			
	te 23) and R= (line 26)	-			
	re as given in footnote F on Appendix A.				
33 1/(1 - T) = (T from		-			
34 Amortized Investment T	ax Credit (line 14)	-			
35 Income Tax Calculation	- line 30 * line 27 * (1-n)				
36 ITC adjustment (line 33		-	NP	_	
37 Total Income Taxes	(line 35 plus line 36)	-	INF	-	
57 Total moome Taxes		-			
38 Return and Income Taxes	with 100 basis point increase in POF		Sum lines 27 and 37		
38 Return and Income Laxes 39 Rate Base	with 100 basis point increase in ROE		Line 21		
	with 100 basis point increase in ROE		Line 38 / line 39		

 A Return and Income Taxes with 100 basis point increase in ROE
 Difference in Return and Income Taxes between Base ROE and 100 Basis Point Incentive Line 38 / line 39 Line 40- Line 20

#### Effect of 1% Increase in the Equity Ratio

42 Rate Base

43 100 Basis Point Incentive Return

			\$	%	Cost	Weighted
44	Long Term Debt	(line 3 minus 1% in equity ratio)	-	-1%	0.00%	0.00%
45	Preferred Stock	(line 4)	-	0%	0.00%	0.00%
46	Common Stock	(line 5 plus 1% in equity ratio))	-	1%	9.50%	0.10%
47	Total (sum lines 44-46)		-			0.10%
48	Line 47 x line 42					

Results

 49
 INCOME TAXES

 50
 T=1 - {[(1 - SIT) \* (1 - FIT)] / (1 - SIT \* FIT \* p)} = (Appendix A, line 61)

 51
 CIT=(T/1-T) \* (1-(WCLTD/R)) =

52         where WCLTD=(line 44) and R= (line 47)           53         and FIT, SIT & p are as given in footnote F on Appendix A.           54         1 / (-1 T) = (T from line 50)           55         Amortized Investment Tax Credit (line 14)	:	
56 Income Tax Calculation = line 51 * line 48 * (1-n) 57 ITC adjustment (line 54 * line 55) * (1-n) 57a (Excess)/Deficient Deferred Income Tax Adjustment (Attachment 11, line 11)	- NP -	:
58 Total Income Taxes (line 56 plus line 57 plus line 57a)		-
<ul> <li>59 Return and Income Taxes with 1% Increase in the Equity Ratio</li> <li>60 Rate Base</li> <li>61 Return and Income Taxes with 1% Increase in the Equity Ratio</li> <li>62 Difference between Base ROE and 1% Increase in the Equity Ratio</li> </ul>	Sum lines 48 and 58 Line 42 Line 59 / line 60 Line 61 - Line 20	- - - - - - - -

63 Revenue Requirement per project including incentives

64 Expense Allocator [Appendix A, lines 45 and 59, less Appendix A, line 44b / Gross Transmission Plant In Service Column (1) including Transmission CIACs] times TP on Appendix A, line 80 (Note B) 65 Base Carrying Charge (used in Line 102 Appendix A)

The table below breaks out the total revenue requirement on Appendix A separately for each investment. The total of Column (p) must equal the amount shown on Appendix A, Line 3.

	(a)	(b)	(c)	(d)	(e)	(f)	(g)	(h)	(i)	(j)	(k)	(I)	(m)	(n)	(o)	(p)	(q)	(r)
Line D	Description (Note E)	Net Investment (Note A)	ROE Authorized by FERC (Note C)		Incentive % Authorized by FERC (Notes D and F)	Line 41	Col (e) / .01 x Col (f)	Incentive \$ (Col (b) x Col(g)	Equity % in Capital Structure (% above base %, -% below base %)(1 equals 1%) (Note D)	Impact of Equity Component of Capita Structure(Col (b) x (i x Line 62	l Base Return and Tax (Line 65 x Col (b)	Gross Plant In Service (Note B)		O&M (exc Amort. Of Reg. Assets), Taxes Other than Income (Col. (I) x Col. (m)	Depreciation/Am ortization	Total Revenues (Col. (h) + (j) + (k) +(n) +(o))	True-up Adjustment	Net Adjusted Revenue Requirement (Col. (p)-(q))
66	· · · ·	-	-	9.50%		-	-	-			-	-						
66a	-	-	-	9.50%		-	-	-	-	-	-	-	-	-	-	-		
66b		-	-	9.50%		-	-	-	-	•	-	-	-		-			
66c	-	-	-	9.50%					-				-	-	-			
			-	9.50%										-				
				9.50% 9.50%									-	-				
				9.50%									-	-				
				9.50%										_				
				9.50%														
				9.50%									-	-				
				9.50%									-	-				
				9.50%									-	-				
				9.50%									-	-				
				9.50%									-	-				
				9.50%									-	-				
				9.50%									-	-				
07 T	(and )	¢0	00	9.50%								<b>6</b> 0	-	-				
67 T	otai	\$0	.00					-		-	-	\$0		-	-	-		1 1

Check Sum Appendix A Line 3

Difference (must be zero)

Note:

A Column (b), Net Investment includes the Net Plant In Service, unamortized regulatory assets, unamortized abandoned plant and CWIP

B Column (I), Gross Plant in Service excludes Regulatory Assets, CWIP, and Abandoned Plant.

C Column (c), for each project with an incentive in column (c), note the docket No. in which FERC granted the incentive D No incentive or change in the equity percentage in Columns (e) and (i) can be made absent Commission authorization


E Column (a), The Segment B Facilities and any applicable Segment B Addition are subject to estimate an income of volume and and corresponding and contrast of the settlement approved by the Commission by Letter Order dated November 16, 2017 in Docket No. Er15-572. If implicated, those cost allowance provisions will be reflected independently in column (a) and corresponding

columns. F Column (e), Incentive % Authorized by FERC represents the difference between the Base ROE level reflected in column (d) and the combination of any project specific base ROE approved by FERC and ROE incentives approved by FERC (such combination is reflected in column (c), which value may be positive or negative. Project Docket No. Note

TOTs 1 - Ramapo to Rock Tavern	ER15-572	Up to \$228 million for the 3 TOTS projects in aggregate
TOTs 2 - Staten Island Unbottling Feeder Split	ER15-572	Up to \$228 million for the 3 TOTS projects in aggregate
TOTs 3 - NYSEG's Marcy South Series Comp Fraser to Coopers Corner	ER15-572	Up to \$228 million for the 3 TOTS projects in aggregate
Segment B Facilities – Knickerbocker to Pleasant Valley	ER15-572	
Segment B Additions	ER15-572	
Segment B Facilities CWIP	ER15-572	

#### Attachment 5 - Financing Costs for Long Term Debt using the Internal Rate of Return Methodology (Note 13) New York Transco LLC HYPOTHETICAL EXAMPLE

Assumes financing will be a 5 year loan with Origination Fees of \$2.1 million and a Commitments Fee of 0.3% on the undrawn principal. Consistent with GAAP, the Origination Fees and Commitments Fees will be amortized using the standard Internal Rate of Return formula below. Each year, the amounts withdrawn, the interest paid in the year, Origination Fees, Commitments Fees, and total loan amount will be updated on this attachment.



					Cumunité Con B	lepujitett	input in hist Qu'or Eoun	12 4000 mile 11/4000	(8161)
18									
19 20 21 22 23 24 25 26 27 28 29 30 31 32 33 34 35 36 37 38 39 40 41 42	3/31/2014 6/30/2014 12/31/2014 3/31/2015 9/30/2015 12/31/2015 3/31/2015 3/31/2016 6/30/2016 12/31/2016 3/31/2016 3/31/2017 9/30/2017 12/31/2017 3/31/2018	Q3 Q4 Q1 Q2 Q3 Q4 Q1 Q2 Q3 Q4 Q1 Q2 Q3 Q4 Q1 Q2 Q3 Q3	19,350 19,350 19,350 24,775 24,775 24,775 24,775 23,950 23,950 23,950 23,950 23,575 23,575 23,575 23,575	9,675 9,675 9,675 12,388 12,388 12,388 11,975 11,975 11,975 11,975 11,778 11,788	9,675 19,350 29,025 38,700 51,088 63,475 75,863 88,250 100,225 112,200 124,175 136,150 147,938 159,725 171,513 183,300 183,300	70 141 275 418 525 628 723 962 1,089 1,205 1,292 1,615 1,763 1,893 185,280	2,100	124 117 109 93 84 74 65 56 47 38 29 20 11 3	7,575 9,481 9,418 9,354 12,010 11,876 11,778 11,885 11,187 10,957 10,839 10,732 10,466 10,152 10,013 9,891 (185,280)

2020

Net Cash Flows (\$000's)

(D-F-G-H)

2.139

Notes 1 The IRR is the input to Debt Cost shown on Appendix A, Page 4, Line 91 during the construction period, after obtaining project financing, in accordance with Note G of Appendix A. 2. The IRR is a discount rate that makes the net present value of a series of cash flows equal to zero. The IRR equation is shown on line 4. N is the last quarter the loan would be outstanding

t is each quarter

 $\label{eq:constraint} \begin{array}{l} C_{1}(1) = C_{1}(1) \\ C_{1}(1) = C_{2}(1) \\ C_{2}(1) = C_{2}(1) \\ C_{2$ 

The Excel M formula on line 2 is : (round(XIRR(first quarter of loan Col A of Table 5: last quarter of loan Col A of Table 5. [88, 9,4]) The Excel <sup>TM</sup> formula on line 2 is: (round/XIRR(first quarter of loan Col A of Table 5 list quarter of loan Col A of Table 5, list quarter of loan Col I of Table 5: list quarter of loan Col I of Table 5: list quarter of loan Col I of Table 5: list quarter of loan Col I of Table 5: list quarter of loan Col I of Table 5: list quarter of loan Col I of Table 5: list quarter of loan Col I of Table 5: list quarter of loan Col I of Table 5: list quarter of loan Col I of Table 5: list quarter of loan Col I of Table 5: list quarter of loan Col I of Table 5: list quarter of loan Col I of Table 5: list quarter of loan Col I of Table 5: list quarter of loan Col I of Table 5: list quarter of loan Col I of Table 5: list quarter of loan Col I of Table 5: list quarter of loan Col I of Table 5: list quarter of loan Col I of Table 5: list quarter of loan Col I of Table 5: list quarter of loan Col I of Table 5: list quarter of loan Col I of Table 5: list quarter of loan Col I of Table 5: list quarter of loan Col I of Table 5: list quarter of loan Col I of Table 5: list quarter of loan Col I of Table 5: list quarter of loan Col I of Table 5: list quarter of loan Col I of Table 5: list quarter of loan Col I of Table 5: list quarter of loan Col I of Table 5: list quarter of loan Col I of Table 5: list quarter of loan Col I of Table 5: list quarter of loan Col I of Table 5: list quarter of list principle drawn down in the quarter
9. Table 5: Col I Credic the capital expenditures in each quarter
9. Table 5: Col I Credic the capital expenditures in each quarter
9. Table 5: Col I Credic the capital expenditures in each quarter
9. Table 5: Col I Credic the capital expenditures in each quarter
1. Table 5: Col I Credic the capital expenditures in the first quarter that a portion of the loan in drawn
1. Table 5: Col I is calculated as follows:

 Table 5, CoL G is the total origination tees in line 10 and is input in the tirst quarter that a portion of the loan in drawn
 Table 5, CoL G is the total origination tees in line 10 and is input in the tirst quarter that a portion of the loan in drawn
 Table 5, CoL G is the schulted as follows:

 (line 1/1000 less CoL E prior quarter)\*line 13/4 +line 12/4000 line 1/10000
 Where A = Loan amount in line 1 less the amount drawn down (Table 5, CoL (E)) in the prior quarter

 The inputs shall be estimated based on the current market conditions and is subject to true up for all inputs , e.g., fees, interest rates, spread, and Table 3 once the amount size known
 Thort obtaining long term debt, the cost of debt, will be 32%. If NV Transco obtains project financing, the long term debt rate will be determined using the methodology in Attachment 5 contains and the instrument of the intermed between the Advectment of and Attachment 5 contains and the instrument of the intermed between the other to the start of the intermed based into graving the methodology in Attachment 5 contains and the intervention of the hypothetical example of the internal rate of return methodology; the methodology will be applied to actual amounts for use in Attachment A. After the first project is placed into service, NY Transco will use the its actual cost of long term debt determined in Attachment 3. The capital structure will be the actual applied to actual amounts for use in Attachment A.

#### New York Transco LLC Attachment 6a - Accumulated Deferred Income Taxes (ADIT) Worksheet (Beginning of Year) Beginning of Year

ltem		Transmission Related	Plant Related	Labor Related	Total	
1	ADIT-282	=	-	-		From Acct. 282 total, below
2	ADIT-283	-	-	-		From Acct. 283 total, below
3	ADIT-190	-	-	-		From Acct. 190 total, below
4	Subtotal	-	-	-		
5	Wages & Salary Allocator			-		
6	NP		-			
7	Beginning of Year	-	-	-	-	
8	End of year from Attachment 6b, line 7	-	-	-	-	
9	Average of Beginning of Year and End of Year ((7 +8)/2)	-	-	-	-	Enter as negative Appendix A, line 24.

In filing out this attachment, a full and complete description of each item and justification for the allocation to Columns B-F and each separate ADIT item will be listed, dissimilar items with amounts exceeding \$100,000 will be listed separately. For ADIT directly related to project depreciation or CWIP, the balance must shown in a separate row for each project.

	A	В	C	D	E	F	G
40	ADIT-190	Total	Gas, Prod	T	Direct	Labor	
10	AD11-190		Or Other Related	Transmission Related	Plant Related	Labor Related	Justification
11a							
11b							
11c							
12	Subtotal - p234		-	-	-	-	
13	Less FASB 109 Above if not separately removed						
14	Less FASB 106 Above if not separately removed						
15	Total	-	-	-	-	-	

Instructions for Account 190:

16 1. ADIT items related only to Non-Electric Operations (e.g., Gas, Water, Sewer) or Production are directly assigned to Column C 2. ADIT items related only to Transmission are directly assigned to Column D

3. ADIT items related to Plant and not in Columns C & D are included in Column E
 4. ADIT items related to labor and not in Columns C & D are included in Column F

20 5. If the item giving rise to the ADIT is not included in the formula, the associated ADIT amount shall be excluded

	New York Transco LLC Attachment 6a - Accumulated Deferred Income Taxes (ADIT) Worksheet (Beginning of Year)											
	Beginning of Year											
	А	В	С	D	E	F	G					
		Total	Gas, Prod									
21 AD	IT- 282		Or Other Related	Transmission Related	Plant Related	Labor Related	Justification					
22a												
22b												

22c							
	Subtotal - p275	-	-	-	-	-	
24	Less FASB 109 Above if not separately removed						
25	Less FASB 106 Above if not separately removed						
26	Total	-	-	-	-	-	

Instructions for Account 282:

27 1. ADIT items related only to Non-Electric Operations (e.g., Gas, Water, Sewer) or Production are directly assigned to Column C

ADIT items related only to Transmission are directly assigned to Column D
 ADIT items related to Plant and not in Columns C & D are included in Column E

30 4. ADIT items related to labor and not in Columns C & D are included in Column F

31 5. If the item giving rise to the ADIT is not included in the formula, the associated ADIT amount shall be excluded

## New York Transco LLC

Attachment 6a - Accumulated Deferred Income Taxes (ADIT) Worksheet (Beginning of Year)

Beginning of Year

	А	B Total	C Gas, Prod	D	E	F	G
32	ADIT- 283		Or Other Related	Transmission Related	Plant Related	Labor Related	
33a							
33b							
33c							
	Subtotal - p277	-	-	-	-	-	
	Less FASB 109 Above if not separately removed						
	Less FASB 106 Above if not separately removed						
37	Total	-	-	-	-	-	

Instructions for Account 283:

38 1. ADIT items related only to Non-Electric Operations (e.g., Gas, Water, Sewer) or Production are directly assigned to Column C

39 2. ADIT items related only to Transmission are directly assigned to Column D

40 3. ADIT items related to Plant and not in Columns C & D are included in Column E

41 4. ADIT items related to labor and not in Columns C & D are included in Column F

42 5. If the item giving rise to the ADIT is not included in the formula, the associated ADIT amount shall be excluded

#### New York Transco LLC Attachment 6b - Accumulated Deferred Income Taxes (ADIT) Worksheet (End of Year) End of Year

Line		Transmission Related	Plant Related	Labor Related	Total	
1	ADIT-282					From Acct. 282 total, below
2	ADIT-283	-	-			From Acct. 283 total, below
3	ADIT-190	-				From Acct. 190 total, below
4	Subtotal	-				
5	Wages & Salary Allocator					
6	NP					
7	End of Year ADIT					

	In filling out this attachment, a full and complete description of each item and justi dissimilar items with amounts exceeding \$100,000 will be listed separately. For A	fication for the allocation to Column DIT directly related to project depri	s B-F and each separate ADIT ite eciation or CWIP, the balance mus	m will be listed, it be shown in a separate row for	each project.		
	А	В	С	D	E	F	G
8	ADIT-190	Total	Gas, Prod Or Other Related	Transmission Related	Plant Related	Labor Related	Justification
9a							
9b							
9c							
10	Subtotal - p234	-					
11	Less FASB 109 Above if not separately removed						
12	Less FASB 106 Above if not separately removed						
13	Total	-	-	-			

Instructions for Account 190: 1. ADIT items related only to Non-Electric Operations (e.g., Gas, Water, Sewer) or Production are directly assigned to Column C 2. ADIT items related only to Transmission are directly assigned to Column D 3. ADIT items related to Plant and not in Columns C & D are included in Column E 7. 4. ADIT items related b labor and not in Columns C & D are included in Column F 18. 5. If the item giving rise to the ADIT is not included in the formula, the associated ADIT amount shall be excluded

New York Transco LLC

#### Attachment 6b - Accumulated Deferred Income Taxes (ADIT) Worksheet (End of Year)

End of Year



20b						
20c						
21	Subtotal - p275	-	-	-	-	
22	Less FASB 109 Above if not separately removed					
23	Less FASB 106 Above if not separately removed					
24	Total	-	-	-		

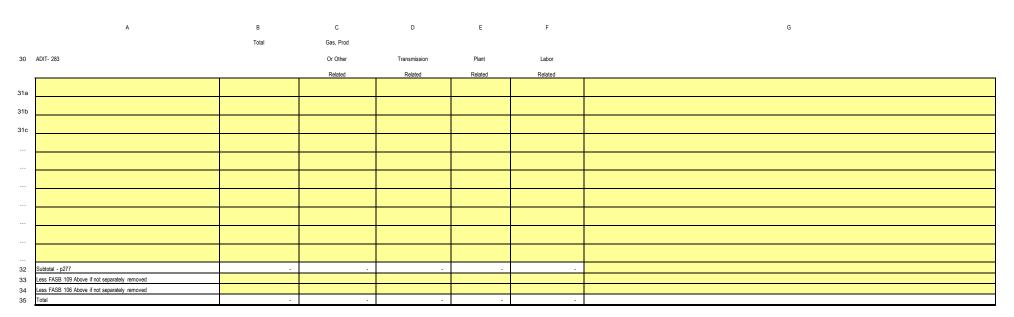
Instructions for Account 282:

In ADIT learns related only to Non-Electric Operations (e.g., Gas, Water, Sewer) or Production are directly assigned to Column C
 ADIT items related only to Non-Electric Operations (e.g., Gas, Water, Sewer) or Production are directly assigned to Column C
 ADIT items related to Plant and not in Columns C & D are included in Column E
 ADIT items related to brant and in Columns C & D are included in Column F
 S. If the tem giving rise to the ADIT is not included in the formula, the associated ADIT amount shall be excluded

#### New York Transco LLC

#### Attachment 6b - Accumulated Deferred Income Taxes (ADIT) Worksheet (End of Year)

#### End of Year



Instructions for Account 283:

- 36 1. ADIT items related only to Non-Electric Operations (e.g., Gas, Water, Sewer) or Production are directly assigned to Column C
- 37 2. ADIT items related only to Transmission are directly assigned to Column D
- 38 3. ADIT items related to Plant and not in Columns C & D are included in Column E
- 39 4. ADIT items related to labor and not in Columns C & D are included in Column F
- 40 5. If the item giving rise to the ADIT is not included in the formula, the associated ADIT amount shall be excluded

#### Attachment 7 - Example of True-Up Calculation (Note 3) New York Transco LLC

2014 Revenue Requirement Billec (Note 1) \$0	Less	2014 Actual Revenue Requirement (Note 2) <del>\$0</del>	Equals	Over (Under) Recovery \$0	]		
terest Rate on Amount of F	Refunds or Surcharges	Over (Under) Recovery Plus Interest	Monthly Interest Rate on Attachment 7a 0.2708%	Months	Calculated Interest	Amortization	Surcharge (Refund) Owed
	will be recovered prorata over year colle ear, the true-up (over or under recovery 1 the rate was charged.						
Calculation of Interest					Monthly		
nuary	Year 2014		0.2708%	12	monuny		
bruary	Year 2014	-	0.2708%	11	_		_
arch	Year 2014		0.2708%	10			
ril	Year 2014		0.2708%	9			-
	Year 2014 Year 2014	-	0.2708%	9	-		-
ay .		-			-		-
ne	Year 2014	-	0.2708%	7	-		-
ý	Year 2014	-	0.2708%	6	-		-
gust	Year 2014	-	0.2708%	5	-		-
ptember	Year 2014	-	0.2708%	4	-		-
tober	Year 2014	-	0.2708%	3	-		-
vember	Year 2014	-	0.2708%	2	-		-
cember	Year 2014	-	0.2708%	1	-		-
							-
nuary through December	Year 2014		0.2708%	12	Annual		
nuary inrough December	fear 2014		0.2706%	12	-		-
	Interest Amortized and Recovered Ove	r 12 Months			Monthly		
nuary	Year 2016	-	0.2708%		-	-	-
bruary	Year 2016		0.2708%		-	-	-
irch	Year 2016	-	0.2708%		-	-	-
il	Year 2016	-	0.2708%		-	-	-
y	Year 2016		0.2708%		-	-	-
ne	Year 2016	-	0.2708%		-	-	-
y	Year 2016		0.2708%				
gust	Year 2016		0.2708%		-	-	-
ptember	Year 2016		0.2708%			_	
tober	Year 2016		0.2708%			-	
vember	Year 2016	-			-	-	-
		-	0.2708%		-	-	-
cember	Year 2016		0.2708%			-	-
					-		
	stment					\$-	
tal Amount of True-Up Adius							
tal Amount of True-Up Adjus ss Over (Under) Recovery	Surrent					\$-	

Note 1: Revenue requirements billed is input, source data are the invoices from NYISO. The amounts exclude any true ups or prior period adjustments. Values will be determined for each project set included in the Table in Attachment 4.

Note 2: The actual revenue requirement is input from Attachment 4, line 66, column p, which is determined for each project set developed by the Company. The amounts exclude any true-ups or prior period adjustments. Note 3: This "Example" sheet will be populated with actuals and used in each year's annual true-up calculation.

True-Up Interest Calculation			
			Pursuant to
			18 C.F.R. Section
	FERC Quarterly Interest Rate		18 35.19 (a)
1	Qtr 3 (Previous Year)		3.25%
2	Qtr 4 (Previous Year)		3.25%
3	Qtr 1 (Current Year)		3.25%
4	Qtr 2 (Current Year)		3.25%
5	Average of the last 4 quarters	(Lines 1-4 / 4)	3.25%
6	Interest Rate Used for True-up adjustment (Note E	3)	0.0325
7	Monthly Interest Rate for Attachment 7	(Line 6 / 12)	0.0027

### Attachment 7a Page 1

# Attachment 8 - Hypothetical Example of Final True-Up of Interest Rates and Interest Calculations for the Construction Loan (Note 1) New York Transco LLC

#### SUMMARY

				-					Monthly FERC		Total Amount of Construction Loan
YEAR		Estimated Effective cost of debt used in true up	Final Effective cost of debt for the construction loan:	used	<u>d on cost of debt</u> in prior year true ups (Note 2)	Based on Actual inal Cost of Debt (Note 3)	Γ	Over (Under) Recovery	Refund Interest Rate applicable over the ATRR period	R	lelated True-Up to I included in rates (Refund)/Owed
2014		7.18%	6.50%	\$	2,500,000.00	\$ 2,400,000.00	\$	100,000.00	0.550%	\$	(148,288
2015		6.8%	6.50%		\$5,000,000.00	\$5,150,000.00	\$	(150,000.00)	0.560%	\$	209,670
2016		7.2%	6.50%		\$8,300,000.00	\$8,200,000.00	\$	100,000.00	0.540%	\$	(131,109
2017		7.3%	6.50%		\$12,300,000.00	\$12,000,000.00	\$	300,000.00	0.580%	\$	(368,656
2018	*	7.1%	6.50%		\$18,000,000.00	\$17,900,000.00	\$	100,000.00	0.570%	\$	(114,946
2018	**	6.50%	6.50%		\$25,000,000.00	\$25,000,000.00	\$	-			
										\$	(553,32
pothetical Example:											
		retired on December 31, 2018									
umes that the construc	ion loan l	RR on Attachment 5 has an effective rate of 6.5	6								

### Calculation of Applicable Interest Expense for each ATRR period

Interest Rate on Amount of Re	funds or Surcharges from 35.19a	Over (Under) Recovery Plus Interest	Hypothetical Monthly Interest Rate	Months	Calculated Interest	Amortization	Surcharge (Refund) Owed
Calculation of Interest for	2014 True-Up Period						
		for 2015, 2016, 2017, 2018, and 2019 and retur	ned prorate over 2020		Monthly		
January	Year 2014	-	0.5500%	12.00	<u>-</u>		
February	Year 2014	-	0.5500%	11.00	-		
March	Year 2014	10,000	0.5500%	10.00	(550)		(10,550)
April	Year 2014	10,000	0.5500%	9.00	(495)		(10,495)
May	Year 2014	10,000	0.5500%	8.00	(440)		(10,440)
June	Year 2014	10,000	0.5500%	7.00	(385)		(10,385)
July	Year 2014	10,000	0.5500%	6.00	(330)		(10,330)
August	Year 2014	10,000	0.5500%	5.00	(275)		(10,275)
September	Year 2014	10,000	0.5500%	4.00	(220)		(10,220)
October	Year 2014	10,000	0.5500%	3.00	(165)		(10,165)
November	Year 2014	10,000	0.5500%	2.00	(110)		(10,110)
December	Year 2014	10,000	0.5500%	1.00	(55)		(10,055)
					(3,025)		(103,025)
					Annual		
January through December	Year 2015	(103,025)	0.5600%	12.00	(6,923)		(109,948)
January through December	Year 2016	(109,948)	0.5400%	12.00	(7,125)		(117,073)
January through December	Year 2017	(117,073)	0.5800%	12.00	(8,148)		(125,221)
January through December	Year 2018	(125,221)	0.5700%	12.00	(8,565)		(133,786)
January through December	Year 2019	(133,786)	0.5700%	12.00	(9,151)		(142,937)
	terest Amortized and Recovered Over Year 2020		0.5700%		Monthly	(40.257)	(121.205)
January	Year 2020	142,937	0.5700%		(815)	(12,357)	(131,395)
February March	Year 2020	131,395 119,786	0.5700%		(749)	(12,357)	(119,786)
April	Year 2020	108,112	0.5700%		(683) (616)	(12,357) (12,357)	(108,112) (96,371)
May	Year 2020	96,371	0.5700%		(549)	(12,357)	(84,563)
June	Year 2020	84,563	0.5700%		(482)	(12,357)	(72,687)
July	Year 2020	72.687	0.5700%		(402)	(12,357)	(60,744)
August	Year 2020	60,744	0.5700%		(346)	(12,357)	(48,733)
September	Year 2020	48,733	0.5700%		(346)	(12,357)	(46,733) (36,653)
October	Year 2020 Year 2020	46,755 36,653	0.5700%		(278)	(12,357)	(24,505)
November	Year 2020	24,505	0.5700%		(140)	(12,357)	(12,287)
December	Year 2020	12,287	0.5700%		(140)	(12,357)	(12,207)
	1001 2020	12,207	0.070078		(5,351)	(12,337)	Ŭ
Total Amount of True-Up Adjustn	ment for 2014 ATRR					\$ (148,288)	
Less Over (Under) Recovery						\$ 100,000	
Total Interest						\$ (48,288)	
rotar mitcicot						ψ (40,200)	

# Attachment 8 - Hypothetical Example of Final True-Up of Interest Rates and Interest Calculations for the Construction Loan New York Transco LLC

	Calculation of Interest for 2015 True-Up Period An over or under collection will be recovered prorata over 2015, held for 2016, 2017, 2018, and 2019 and returned prorate over 2020 Monthly									
January	Year 2015	(12,500)	0.5600%	12.00	840	13,340				
February	Year 2015	(12,500)	0.5600%	11.00	770	13,270				
March	Year 2015	(12,500)	0.5600%	10.00	700	13,200				
April	Year 2015	(12,500)	0.5600%	9.00	630	13,130				
May	Year 2015	(12,500)	0.5600%	8.00	560	13,060				
June	Year 2015	(12,500)	0.5600%	7.00	490	12,990				

July August September October November December	Year 2015 Year 2015 Year 2015 Year 2015 Year 2015 Year 2015	(12,500) (12,500) (12,500) (12,500) (12,500) (12,500)	0.5600% 0.5600% 0.5600% 0.5600% 0.5600%	6.00 5.00 4.00 3.00 2.00 1.00	420 350 280 210 140 70 5,460		12,920 12,850 12,780 12,710 12,640 12,570 <b>155,460</b>
					Annual		100,100
					Ailiudi		
January through December	Year 2016	155,460	0.5400%	12.00	10,074		165,534
January through December	Year 2017	165,534	0.5800%	12.00	11,521		177,055
January through December	Year 2018	177,055	0.5700%	12.00	12,111		189,166
January through December	Year 2019	189,166	0.5700%	12.00	12,939		202,104
Over (Under) Recovery Plus Ir	nterest Amortized and Recovered Over 12 Months				Monthly		
January	Year 2020	(202,104)	0.5700%		1,152	17,473	185,784
February	Year 2020	(185,784)	0.5700%		1,059	17,473	169,370
March	Year 2020	(169,370)	0.5700%		965	17,473	152,863
April	Year 2020	(152,863)	0.5700%		871	17,473	136,262
May	Year 2020	(136,262)	0.5700%		777	17,473	119,566
June	Year 2020	(119,566)	0.5700%		682	17,473	102,775
July	Year 2020	(102,775)	0.5700%		586	17,473	85,888
August	Year 2020	(85,888)	0.5700%		490	17,473	68,905
September	Year 2020	(68,905)	0.5700%		393	17,473	51,826
October	Year 2020	(51,826)	0.5700%		295	17,473	34,649
November	Year 2020	(34,649)	0.5700%		197	17,473	17,374
December	Year 2020	(17,374)	0.5700%		99	17,473	(0)
					7,566		
Total Amount of True-Up Adjustr	ment for 2015 ATRR					\$ 209,670	
Less Over (Under) Recovery						\$ (150,000)	
Total Interest						\$ 59,670	

Calculation of Interest for 2 An over or under collection wil		ld for 2017, 2018 and 2019 and returned prorate over 20	20		Monthly		
January	Year 2016	8,333	0.5400%	12.00	(540)		(8,873)
February	Year 2016	8,333	0.5400%	11.00	(495)		(8,828)
March	Year 2016	8,333	0.5400%	10.00	(450)		(8,783)
April	Year 2016	8,333	0.5400%	9.00	(405)		(8,738)
May	Year 2016	8,333	0.5400%	8.00	(360)		(8,693)
June	Year 2016	8,333	0.5400%	7.00	(315)		(8,648)
July	Year 2016	8,333	0.5400%	6.00	(270)		(8,603)
August	Year 2016	8,333	0.5400%	5.00	(225)		(8,558)
September	Year 2016	8,333	0.5400%	4.00	(180)		(8,513)
October	Year 2016	8,333	0.5400%	3.00	(135)		(8,468)
November	Year 2016	8,333	0.5400%	2.00	(90)		(8,423)
December	Year 2016	8,333	0.5400%	1.00	(45)		(8,378)
					(3,510)		(103,510)
					Annual		
January through December	Year 2017	(103,510)	0.5800%	12.00	(7,204)		(110,714)
January through December	Year 2018	(110,714)	0.5700%	12.00	(7,573)		(118,287)
January through December	Year 2019	(118,287)	0.5700%	12.00	(8,091)		(126,378)
Quar (Under) Resource Rive Int	terest Amortized and Recovered Ove	r 12 Montho			Monthly		
January	Year 2020	126,378	0.5700%		(720)	(10,926)	(116,173)
February	Year 2020	116,173	0.5700%		(662)	(10,926)	(105,909)
March	Year 2020	105,909	0.5700%		(604)	(10,926)	(105,509)
April	Year 2020	95,587	0.5700%		(545)	(10,926)	(85,206)
May	Year 2020	85,206	0.5700%		(486)	(10,926)	(74,766)
June	Year 2020	74,766	0.5700%		(400)	(10,926)	(64,266)
July	Year 2020	64,266	0.5700%		(366)	(10,926)	(53,707)
August	Year 2020	53,707	0.5700%		(306)	(10,926)	(43,087)
September	Year 2020	43,087	0.5700%		(246)	(10,926)	(32,407)
October	Year 2020	32,407	0.5700%		(185)	(10,926)	(21,666)
November	Year 2020	21,666	0.5700%		(103)	(10,926)	(10,864)
December	Year 2020	10,864	0.5700%		(62)	(10,926)	(10,004)
December	Teal 2020	10,004	0.5700 %		(4,731)	(10,920)	0
Total Amount of True-Up Adjustm	ent for 2016 ATRR				s	(131,109)	
Less Over (Under) Recovery					а С	100,000	
Total Interest					ې د	(31,109)	
					2	(31,109)	

#### Attachment 8 - Hypothetical Example of Final True-Up of Interest Rates and Interest Calculations for the Construction Loan New York Transco LLC

	<u>rest for 2017 True-Up Period</u> ection will be recovered prorata over 2017, held for 20	18 and 2019, and returned prorate over 2020			Monthly	
January	Year 2017	25,000	0.5800%	12.00	(1,740)	(26,740
February	Year 2017	25,000	0.5800%	11.00	(1,595)	(26,595
March	Year 2017	25,000	0.5800%	10.00	(1,450)	(26,450
April	Year 2017	25,000	0.5800%	9.00	(1,305)	(26,30)
May	Year 2017	25,000	0.5800%	8.00	(1,160)	(26,160
June	Year 2017	25,000	0.5800%	7.00	(1,015)	(26,015
July	Year 2017	25,000	0.5800%	6.00	(870)	(25,870
August	Year 2017	25,000	0.5800%	5.00	(725)	(25,725

September October November December	Year 2017 Year 2017 Year 2017 Year 2017	25,000 25,000 25,000 25,000	0.5800% 0.5800% 0.5800% 0.5800%	4.00 3.00 2.00 1.00	(580) (435) (290) (145) (11,310)		(25,580) (25,435) (25,290) (25,145) ( <b>311,310</b> )
					Annual		
January through December January through December	Year 2018 Year 2019	(311,310) (332,604)	0.5700% 0.5700%	12.00 12.00	(21,294) (22,750)		(332,604) (355,354)
Over (Under) Recovery Plus In	terest Amortized and Recovered Over 12 Months				Monthly		
January	Year 2020	355,354	0.5700%		(2,026)	(30,721)	(326,658)
February	Year 2020	326,658	0.5700%		(1,862)	(30,721)	(297,798)
March	Year 2020	297,798	0.5700%		(1,697)	(30,721)	(268,774)
April	Year 2020	268,774	0.5700%		(1,532)	(30,721)	(239,585)
May	Year 2020	239,585	0.5700%		(1,366)	(30,721)	(210,229)
June	Year 2020	210,229	0.5700%		(1,198)	(30,721)	(180,706)
July	Year 2020	180,706	0.5700%		(1,030)	(30,721)	(151,015)
August	Year 2020	151,015	0.5700%		(861)	(30,721)	(121,154)
September	Year 2020	121,154	0.5700%		(691)	(30,721)	(91,123)
October	Year 2020	91,123	0.5700%		(519)	(30,721)	(60,921)
November	Year 2020	60,921	0.5700%		(347)	(30,721)	(30,547)
December	Year 2020	30,547	0.5700%		(174)	(30,721)	0
					(13,303)		
Total Amount of True-Up Adjustm	nent for 2017 ATRR					\$ (368,657)	
Less Over (Under) Recovery						\$ 300,000	
Total Interest						\$ (68,657)	

Calculation of Interest for 2018 True-Up Period An over or under collection will be recovered prorata over 2018, held for 2019 and returned prorate over 2020

Calculation of Interest for 2 An over or under collection wil	I be recovered prorata over 2018, held for 201	9 and returned prorate over 2020			Monthly		
January	Year 2018	8,333	0.5700%	12.00	(570)		(8,90
February	Year 2018	8,333	0.5700%	11.00	(523)		(8,85
March	Year 2018	8,333	0.5700%	10.00	(475)		(8,80
April	Year 2018	8,333	0.5700%	9.00	(428)		(8,76
May	Year 2018	8,333	0.5700%	8.00	(380)		(8,71
June	Year 2018	8,333	0.5700%	7.00	(333)		(8,66
July	Year 2018	8,333	0.5700%	6.00	(285)		(8,61
August	Year 2018	8,333	0.5700%	5.00	(238)		(8,57
September	Year 2018	8,333	0.5700%	4.00	(190)		(8,52
October	Year 2018	8,333	0.5700%	3.00	(143)		(8,47
November	Year 2018	8,333	0.5700%	2.00	(95)		(8,42
December	Year 2018	8,333	0.5700%	1.00	(48)		(8,38
					(3,705)		(103,70
					Annual		
January through December	Year 2019	(103,705)	0.5700%	12.00	(7,093)		(110,79
Over (Under) Recovery Plus Int	terest Amortized and Recovered Over 12 Mon	<u>ths</u>			Monthly		
January	Year 2020	110,798	0.5700%		(632)	(9,579)	(101,851
February	Year 2020	101,851	0.5700%		(581)	(9,579)	(92,853
March	Year 2020	92,853	0.5700%		(529)	(9,579)	(83,803
April	Year 2020	83,803	0.5700%		(478)	(9,579)	(74,702
May	Year 2020	74,702	0.5700%		(426)	(9,579)	(65,549
June	Year 2020	65,549	0.5700%		(374)	(9,579)	(56,344
July	Year 2020	56,344	0.5700%		(321)	(9,579)	(47,086
August	Year 2020	47,086	0.5700%		(268)	(9,579)	(37,776
September	Year 2020	37,776	0.5700%		(215)	(9,579)	(28,412
October	Year 2020	28,412	0.5700%		(162)	(9,579)	(18,995
November	Year 2020	18,995	0.5700%		(108)	(9,579)	(9,525
December	Year 2020	9,525	0.5700%		(54)	(9,579)	(
					(4,148)		
Total Amount of True-Up Adjustm	ient for 2018 ATRR				\$	(114,946)	
Less Over (Under) Recovery					\$	100,000	
Total Interest					s	(14,946)	

Note 1: This Hypothetical Example' sheet will be populated with actuals and used in each year's annual true-up calculation. Note 2: Enter the revenue requirement from the true-up for that year (Note 2) Note 3: Enter the revenue requirement from re-running the prior year true-ups with the final cost of debt once all inputs to Attachment 5 are based on actual data.

## Attachment 9 - Depreciation and Amortization Rates New York Transco LLC

Account Number

FERC Account

Rate (Annual) Percent

### TRANSMISSION PLANT

1 350.1	Land Rights	1.02
2 352	Structures and Improvements	2.05
3 353	Station Equipment	2.26
4 354	Towers and Fixtures	2.04
5 355	Poles and Fixtures	2.24
6 356	Overhead Conductor and Devices	2.22
7 357	Underground Conduit	2.05
8 358	Underground Conductor and Devices	2.39
9 359	Roads & Trails	1.17
10 PRODUCTION PLANT	All Accounts	0.00
11 DISTRIBUTION PLANT	All Accounts	0.00
GENERAL PLANT		
12 390	Structures & Improvements	3.36
13 391	Office Furniture & Equipment	5.24
14 392	Transportation Equipment	9.78
15 393	Stores Equipment	3.91
16 394	Tools, Shop & Garage Equipment	4.68
17 395	Laboratory Equipment	3.75
18 396	Power Operated Equipment	7.62
19 397	Communication Equipment	3.82
20 398	Miscellaneous Equipment	4.55
INTANGIBLE PLANT		
21 303	Miscellaneous Intangible Plant 5 Yr 7 Yr 10 Year 15 year Transmission facility Contributions in Aid of Construction	20.00 14.29 10.00 6.67 Note 1

These depreciation and amortization rates will not change absent the appropriate filing at FERC.

Note 1: In the event a Contribution in Aid of Construction (CIAC) is made for a transmission facility, the transmission depreciation rates above will be weighted based on the relative amount of underlying plant booked to the accounts shown in lines 1-7 above and the weighted average depreciation rate will be used to amortize the CIAC. Once determined for a particular CIAC, the rate will not change for that CIAC absent Commission approval.

### Attachment 10 - Workpapers New York Transco LLC

#### Regulatory Assets

	(a)	(b)	(c)	(d)	(e)	(f)	(g)	(h)	(i) Dec. 31	(j) Jan 31	(k) Feb. 28/29	(I) Mar. 31	(m) Apr. 30	(n) May 31	(0) Jun 30	(p)	(q) Aug. 31	(r) Sent 30	(s) Oct 31	(t) Nov 30	(u) Dec 31	(v)	(w)	(x)	(y)	(z)	(aa)
No.	Project Na	Recovery Amnt ne Approved*	Recovery Period Months *	i Monthly Amort Exp (b) / (c)	Amort Period this year		t % Allocated to d) Formula Rate *		2015	2016	2016	2016	2016	2016	2016	2016	2016	2016	2016	2016	2016	Avg Unamortized Balance Sum (i) through (u) / 13	% Approved	Allocated to Formula Rate (from (g))		Project Code	Docket No
1a	-	-					-		-	-		-	-		-	-	-	-	-	-	-		•				
10				-		-		•																-	-		
1c						•																		-	-		
																								-			
						-		•																-	-		
				-																		-		-	-		
																								-			
																								-			
																								-	-		
2	Total Regula	ory Asset in Rate I	Base (sum lines 1a-	1):				-																	-		

2 Total Regulatory Asset in Rate Base (sum lines 1a-1...):


\* Non-zero values in these columns may only be established per FERC order \*\*All amortizations of the Regulatory Asset are to be booked to Account 566

Abandoned Plant


Abandon	ed Plant																										
	(a)	(b)	(C)	(d)	(e)	(f)	(g)	(h)	(i)	(j)	(k)	(1)	(m)	(n)	(0)	(p)	(q)	(r)	(s)	(t)	(u)	(v)	(w)	(x)	(y)	(z)	(aa)
									Dec. 31	Jan. 31	Feb. 28/29	Mar. 31	Apr. 30	May 31	Jun. 30	Jul. 31	Aug. 31	Sept. 30	Oct. 31	Nov. 30	Dec. 31						
No.	Project Nan	Recovery Amnt me Approved *	Recovery Period Months *	Monthly Amort Exp (b) / (c)	Amort Periods this year	Current Amort Expense (d) x (e)	: % Allocated to ) Formula Rate	Amort Exp in Formula Rate (f) x (q)	2014	2015	2015	2015	2015	2015	2015	2015	2015	2015	2015	2015		Avg Unamortized Balance Sum (i) through (u) / 13	% Approved	Allocated to Formula Rate (from (g))	Rate Base Balance (v) x (w) x (x)	Project Code	Docket No
3.0								() ()														(1)		1 10//		,	
26																											
30																								-			
30								•																-	-		
																								-	-		
						-		•																-	-		
																								-	-		
				-																				-	-		
						-		-																-	-		
																								-	-		1
4	Total Aband	loned Plant in Rate I	Base (sum lines 3a-	-3):				-																	-		


\* Non-zero values in these columns may only be established per FERC order

#### Land Held for Future Use (LHFU)



#### CWIP in Rate Base





#### Change to recovery percent in Column (t) requires FERC order

#### Actual Additions by FERC Account

The total of these additions should total the additions reported in the FERC Form No.1 on page 206, lines 48 to 56

	Project	350	352	352	353	354	355	356	357	358	359	
		Land Rights	Structures and Improvements	Structures and Improvements - Equipment	Station Equipment	Towers and Fixtures	Poles and Fixtures	Overhead Conductor and Devices	Underground Conduit	Underground Conductor and Devices	Roads and Trails	Total
а	Project 1											-
b	Project 2											-
с												-
												-

Intangible Plant Detail


The total

	Item	Description	Source	Service Life	Amount
11a			Company Records		
11b			Company Records		
11c			Company Records		
			Company Records		
			Company Records		
			Company Records		
			Company Records		
			Company Records		
			Company Records		
			Company Records		
			Company Records		
			Company Records		
			Company Records		
			Company Becords		

... 12 Total (sum lines 11a-11...) ties to 205.5.g

#### Detail of Affiliate Charges Included in NY Transco's Books as Requested by Certain Parties to the Filing

Transactions between NY Transco and any entity that is associated (affiliated) with NY Transco must be reported on page 429 of the Form No. 1. The chart below is to include all charges to the NYTransco by an affiliate, by Afflate and by FERC account number



		-	
		-	
935			
14 Total			(sum lines 13a-13 )
			(00111 11100 1001 101)
935 14 Total			(sum lines 13a-13)

### New York Transco LLC

### Attachment 11a - Excess & Deficient ADIT

	<u>COLUMN A</u>	<u>COLUMN B</u>	<u>COLUMN C</u>	<u>COLUMN D</u>	<u>COLUMN E</u>	<u>COLUMN F</u>	<u>COLUMN G</u>	<u>COLUMN H</u>	<u>COLUMN I</u>	COLUMN J	<u>COLUMN K</u>	<u>COLUMN L</u>
Line No.	Description	(Excess)/ Deficient ADI Transmission Beg Balance o Year (Note B)	Current Period	Amortization Period (Note D)	Years Remaining at Year End	Amortization (Note E)	(Excess)/ Deficient ADIT Transmission - Ending Balance of Year (Note F) (Col. B + Col. C) - Col. F	Protected (P) Non-Protected (N)	ADIT Amortization (Account 410.1) (Note E)	ADIT Amortization (Account 411.1) (Note E)	<u>Deficient ADIT –</u> <u>Account 182.3 (Note</u> <u>A)</u>	(Excess) ADIT – <u>Account 254</u> (Note A)
	Non-property (Note A):						•					
1	Account 190											
1a			-									
1b			-									
1c			-									
1d			-									
1e			-									
1f			-									
1g			-									
1h			-									
1i			-									
1j			-									
1k			-									
2	Account 282											
2a												
3	Account 283											





- A Upon a tax rate change (federal, state and/or, if applicable, state apportionments), the Company re-measures its deferred tax assets and liabilities to account for the new applicable corporate tax rate. For schedule M items not directly taken to the P&L, the result of this re-measurement is a change to the net deferred tax assets/liabilities recorded in accounts 190, 282, and 283 with a corresponding change in regulatory assets (account 182.3) and regulatory liabilities (account 254) to reflect the return of/collection from excess/deficient deferred taxes to/from customers. Within the FERC Form 1, deficient and excess ADITs in Account 182.3 and Account 254, respectively are presented grossed-up for tax purposes. For ratemaking purposes, these grossed-up balances are treated as FAS109 and subsequently removed from rate base, thereby ensuring rate base neutrality for tax rate changes. The Company would follow the process described above to re-measure ADIT balances (increase or decrease) due to any future income tax rate change.
- B Beginning balance of year is the end of the prior year balance as reflected on FERC Form No. 1, pages 232 (Account 182.3) and 278 (Account 254)
- C In the event the Company populates the data enterable fields, it will support the data entered as just and reasonable in its annual update

D The amortization periods shall be consistent with the following: Protected Property & Non-Property will be amortized using the Adjusted Rate Assumption Methodology (ARAM) Unprotected federal net operating loss will be directly assigned on a straight-line basis over ten years. Unprotected Property & Non-Property will be directly assigned on a straight-line basis over seven years.

- E The amortization will occur through FERC income statement Accounts 410.1. and 411.1, retroactive to January 1, 2018
- F Ending balance of year is the end of current year balance, as reflected on FERC Form No. 1, pages 232 (Account 182.3) and 278 (Account 254)

#### New York Transco LLC

1

#### Attachment 11b - Excess & Deficient ADIT

	Deferred Tax	( <u>Asset (Liability)</u> <u>A &amp; B)</u>	<u>(Notes</u>	ADIT Offset to P&L (Note B)	(Excess) Deficient Deferred Income Taxes (Note B & C)		<u>(Excess)</u>	Deficient Deferred Ir	ncome Tax Activity p	iost TCJA		
Book-Tax Temporary Difference Non-Property Related	late ule <u>12/31/201</u> <u>7 ADIT</u> Balance (Prior to TCIA)	<u>12/31/201</u> <u>7 ADIT</u> <u>Balance</u> ( <u>After</u> <u>TCJA</u> )	<u>Chang</u> <u>e in</u> <u>ADIT</u> - <u>due to</u> <u>TCJA</u>	Tax Expens e (Benefi t)	ADIT Offset to Regulator y Asset (Liability)	Other Adjustmen ts Including Gross-up True-ups	2017 Return-to- Accrual Adjustme nt (Recorded in 2018)	2018 Amortizatio <u>n (Note D</u> <u>&amp; E)</u>	2018 Return-to- Accrual Adjustme nt (Recorded in 2019)	2019 Amortizatio n (Note D <u>&amp; E)</u>	12/31/201 9 Ending Balance (Note F)	Protected / Unprotecte d
Items:												
190 Accounts												
Federal NOL				z.		2		2	2	1		
Overcollecti on of Revenues Carrying Charge on Overcollecti on of				-		2	÷	÷	-	z.		
Revenues					2	2	2	2	2	1	1	
<u>Unearned</u> TCC Revenue				=		2	-	2	2	=		
Preformatio n Costs Total For 190 Accounts:						<u> </u>	<u> </u>	<u>.</u>	<u> </u>	<u> </u>		
282 Accounts												
None <u>-</u>	2	-	<u> </u>			<u>.</u>		<u></u>		<u> </u>		
<u>Total For 282</u> <u>Accounts:</u>	1	2	<u> </u>			<u> </u>	<u> </u>			<u> </u>	<u> </u>	
283 Accounts Carrying Charge on				2		-	1	-	-	2		

Preformatio													
n Costs													
Prepaid													
Expenses					2		2	2	2	2	1		
Gross-up on													
AFUDC				1.1	2	1.1	2	1.1	2	2	1.1	1.1	
Total For 283													
Accounts:													
<u>Accounts.</u>												·	
		-			-	-	-	-	-	-	-	-	
Total Non-Property													
Related Items:													
Net (Excess)													
Deficient													
Deferred													
Income													
Taxes													
(excluding													
<u>Gross-up)</u>							2		2	2	2		
Net Tax													
Gross-up									-	-			
Net (Excess)													
Deficient													
Deferred													
Income													
Taxes													
(including									<u> </u>		<u> </u>		
(including Gross-up)													
Gross-up)													
Gross-up) Property Related													
Gross-up)													
Gross-up) Property Related Items:													
Gross-up) Property Related													
Gross-up) Property Related Items:													
Gross-up) Property Related Items: 190 Accounts													
Gross-up) Property Related Items:	z	z	Ξ	Ξ	-	:	<u> </u>		-	÷	:	-	
Gross-up) Property Related Items: 190 Accounts	z	÷	z	÷	z		:	-	z	2		z	-
Gross-up) Property Related Items: 190 Accounts None	2	z	E	:	:	:	:	-	:	2		:	-
Gross-up) Property Related Items: 190 Accounts None Total For 190	2	z	5	2	±	:	:	-	:	:		<u>-</u>	-
Gross-up) Property Related Items: 190 Accounts None	-	=	2	2	:		:	:	:	:		: 	-
Gross-up) Property Related Items: 190 Accounts None Total For 190	:					:	:	:	:			<u> </u>	
Gross-up) Property Related Items: 190 Accounts None Total For 190 Accounts:						:	:		:	:		<u> </u>	-
Gross-up) Property Related Items: 190 Accounts None Total For 190 Accounts: 282 Accounts						: 	:		:	:		<u> </u>	-
Gross-up) Property Related Items: 190 Accounts None Total For 190 Accounts: 282 Accounts Normalized	:					:	: :	2 				<u> </u>	-
Gross-up) Property Related Items: 190 Accounts None Total For 190 Accounts: 282 Accounts Normalized Federal						:	:	-	:	: : :		<u> </u>	-
Gross-up) Property Related Items: 190 Accounts None Total For 190 Accounts: 282 Accounts Normalized Federal Timing					<u>.</u>		<u> </u>		<u> </u>	<u>-</u>	- 	<u> </u>	-
Gross-up) Property Related Items: 190 Accounts None Total For 190 Accounts: 282 Accounts Normalized Federal Timing Differences						:	:					<u> </u>	-
Gross-up) Property Related Items: 190 Accounts None Total For 190 Accounts: 282 Accounts Normalized Federal Timing Differences Normalized Normalized					<u>.</u>	:	<u> </u>		<u> </u>	<u>-</u>	- 	<u> </u>	-
Gross-up) Property Related Items: 190 Accounts None Total For 190 Accounts: 282 Accounts Eederal Timing Differences Normalized State and					<u>.</u>	-	<u> </u>		<u> </u>	<u>-</u>	- 	<u> </u>	-
Gross-up) Property Related Items: 190 Accounts None Total For 190 Accounts: 282 Accounts Normalized Federal Timing Differences Normalized State and Local Timing					<u>.</u>	:	<u> </u>		<u> </u>	<u>-</u>	- 	<u> </u>	-
Gross-up)  Property Related Items:  190 Accounts None  Total For 190 Accounts:  282 Accounts  Normalized Federal Timing Differences Normalized State and Local Timing Differences,					<u>.</u>		<u> </u>		<u> </u>	<u>-</u>	- 	<u> </u>	-
Gross-up)  Property Related Items:  190 Accounts None  Total For 190 Accounts:  282 Accounts  Normalized Federal Timing Differences Normalized State and Local Timing Differences,					<u>.</u>		<u> </u>		<u> </u>	<u>-</u>	- 	<u> </u>	
Gross-up)  Property Related Items:  190 Accounts None  Total For 190 Accounts:  282 Accounts Normalized Federal Timing Differences Normalized State and Local Timing, Differences, Net of					 _:	:	:		:	<u> </u>	-	<u> </u>	-
Gross-up) Property Related Items: 190 Accounts None Total For 190 Accounts: 282 Accounts 282 Accounts 282 Accounts Differences Normalized Federal Timing Differences, Net of Federal					<u>.</u>		<u> </u>		<u> </u>	<u>-</u>	- 	<u> </u>	-
Gross-up)  Property Related Items:  190 Accounts None  Total For 190 Accounts:  282 Accounts  Normalized Federal Timing Differences Normalized State and Local Timing Differences, Net of Federal AFUDC	:				 _:		:		:	<u> </u>	-	<u> </u>	
Gross-up)  Property Related Items:  190 Accounts None  Total For 190 Accounts:  282 Accounts  Normalized Federal Timing Differences, Net of Federal AFUDC Equity-	2				 		 	2	 	  			
Gross-up)  Property Related Items:  190 Accounts None  Total For 190 Accounts:  282 Accounts  282 Accounts  Normalized Federal Timing Differences Normalized State and Local Timing Differences, Net of Federal AFUDC Equity- Federal					 _:		:		:	<u> </u>	-	<u> </u>	
Gross-up)  Property Related Items:  190 Accounts  None  Total For 190 Accounts:  282 Accounts  282 Accounts  282 Accounts  Differences Normalized Federal AFUDC Equity- Federal AFUDC					 		 	2	 	  	2 2 2 2		-
Gross-up)  Property Related Items:  190 Accounts  None  Total For 190 Accounts:  282 Accounts  Normalized Federal Timing Differences Normalized State and Local Timing Differences, Net of Federal AFUDC Equity- Federal AFUDC Equity-State					 		 	2	 	  	2 2 2 2		-
Gross-up)  Property Related Items:  190 Accounts  None  Total For 190 Accounts:  282 Accounts  282 Accounts  282 Accounts  Differences Normalized Federal AFUDC Equity- Federal AFUDC					 		 	2	 	  	2 2 2 2		
Gross-up)  Property Related Items:  190 Accounts None  Total For 190 Accounts:  282 Accounts  282 Accounts Differences Normalized State and Local Timing Differences, Net of Federal AFUDC Equity- Federal AFUDC Equity- State and Local,					 		 	2	 	  	2 2 2 2		-
Gross-up)  Property Related Items:  190 Accounts  None  Total For 190 Accounts:  282 Accounts  Normalized Federal Timing Differences Normalized State and Local Timing Differences, Net of Federal AFUDC Equity- Federal AFUDC Equity-State					 		 	2	 	  	2 2 2 2		-

Total For 282				 			
Accounts:				-	-	-	
			-	 			
Total Property Related							
Items:							
Net (Excess)							
Deficient							
Deferred							
Income							
Taxes							
(excluding							
Gross-up)	2		2	2	2	-	
	-		-	-	-	<b>-</b>	
<u>Net Tax</u>							
Gross-up						-	
Net (Excess)				 			
Deficient							
Deferred							
Income							
Taxes							
(including							
<u>Gross-up)</u>	<u> </u>			 <u> </u>	<u> </u>	<u> </u>	
<u>Gross-up)</u>				 <u> </u>	<u> </u>	<u> </u>	
<u>Gross-up)</u>				 <u> </u>		<u> </u>	
				 <u> </u>	<u> </u>		
Total Property and				 <u> </u>	<u> </u>	<u> </u>	
Total Property and		- <u> </u>		 <u> </u>	<u> </u>	<u> </u>	
Total Property and Non-property Related	<u> </u>	<u> </u>		 <u> </u>	<u> </u>	<u> </u>	
Total Property and Non-property Related Items:	<u> </u>			 <u>-</u>	<u> </u>	<u> </u>	
Total Property and Non-property Related Items: Net (Excess)	<u> </u>	<u> </u>		 <u> </u>	<u> </u>	<u>.</u>	
Total Property and Non-property Related Items: Net (Excess)	<u>-</u>			 <u>.</u>	<u> </u>	<u> </u>	
Total Property and Non-property Related Items: Net (Excess) Deficient	<u>:</u>			 <u> </u>	<u> </u>	<u> </u>	
Total Property and Non-property Related Items: Net (Excess) Deficient Deferred	<u>-</u>			 <u>.</u>	<u>:</u>	<u> </u>	
Total Property and Non-property Related Items: Net (Excess) Deficient Deferred Income				 <u>.</u>	<u>:</u>	<u>.</u>	
Total Property and Non-property Related Items: Net (Excess) Deficient Deferred Income	-			 <u>.</u>	<u>.</u>	<u>.</u>	
Total Property and Non-property Related Items: Net (Excess) Deficient Deferred Income Taxes		. <u> </u>		 <u>.</u>	<u>.</u>	<u>.</u>	
Total Property and Non-property Related Items: Net (Excess) Deficient Deferred Income Taxes (excluding				 <u>.</u>	<u>.</u>	<u>.</u>	
Total Property and Non-property Related Items: Net (Excess) Deficient Deferred Income Taxes (excluding Gross-up)				 <u>:</u>	:	:	
Total Property and Non-property Related Items: Net (Excess) Deficient Deferred Income Taxes (excluding				 <u>-</u>	-	-	
Total Property and Non-property Related Items: Net (Excess) Deficient Deferred Income Taxes (excluding Gross-up) Net Tax	-		:	:	:	<u>:</u>	
Total Property and Non-property Related Items: Net (Excess) Deficient Deferred Income Taxes (excluding Gross-up) Net Tax Gross-up	<u>-</u>		:	 : :	<u>:</u> :	:	
Total Property and Non-property Related Items: Net (Excess) Deficient Deferred Income Taxes (excluding Gross-up) Net Tax Gross-up Net (Excess)	<u>-</u>		:	 : :	<u>-</u> -	:	
Total Property and Non-property Related Items: Net (Excess) Deficient Deferred Income Taxes (excluding Gross-up) Net Tax Gross-up Net (Excess)			:	 : :	: :	:	
Total Property and Non-property Related Items: Net (Excess) Deficient Deferred Income Taxes (excluding Gross-up) Net Tax Gross-up Net Tax Gross-up Deficient	<u>-</u>		:	 :	:	:	
Total Property and Non-property Related Items: Net (Excess) Deficient Deferred Income Taxes (excluding Gross-up) Net Tax Gross-up Net (Excess) Deficient Deficient Deferred			:	 :	:	: :	
Total Property and Non-property Related Items: Net (Excess) Deficient Deferred Income Taxes (excluding Gross-up Net Tax Gross-up Net (Excess) Deficient Deferred Income			:	 :	: : :	:	
Total Property and Non-property Related Items: Net (Excess) Deficient Deferred Income Taxes (excluding Gross-up Net Tax Gross-up Net (Excess) Deficient Deferred Income	<u>-</u>	<u> </u>	:	 :	:	:	
Total Property and Non-property Related Items: Net (Excess) Deficient Deferred Income Taxes (excluding Gross-up) Net Tax Gross-up Net (Excess) Deficient Deferred Income Taxes	_ :		-	 : : :	-	:	
Total Property and         Non-property Related         Items:         Net (Excess)         Deficient         Deferred         Income         Taxes         (excluding         Gross-up)         Net Tax         Gross-up         Deficient         Deficient			:	 :	:	:	
Total Property and Non-property Related Items: Net (Excess) Deficient Deferred Income Taxes (excluding Gross-up) Net Tax Gross-up Net (Excess) Deficient Deferred Income Taxes			:	 :	:	:	
Total Property and         Non-property Related         Items:         Net (Excess)         Deficient         Deferred         Income         Taxes         (excluding         Gross-up)         Net Tax         Gross-up         Deficient         Deficient	<u>-</u>		:	 :	:	:	

Notes:

- A 12/31/2017 ADIT Balances above do not reflect Gross-up on Excess Deferred Income Tax
- <u>B</u> Upon a tax rate change (federal, state and/or, if applicable, state apportionments), the Company remeasures its deferred tax assets and liabilities to the new applicable corporate tax rate. For schedule M items not directly taken to the P&L, the result of this remeasurement is a change to the net deferred tax assets/liabilities recorded in accounts 190, 282, and 283 with a corresponding change in regulatory assets (account 182.3) and regulatory liabilities (account 254) to reflect the return of/collection from excess/deficient deferred tax assets/liabilities recorded in accounts 190, 282, and 283 with a corresponding change in regulatory assets (account 182.3) and regulatory liabilities (account 254) to reflect the return of/collection from excess/deficient deferred tax assets of the new applicable corporate tax rate changes. For ratemaking purposes, these grossed-up balances are treated as FAS109 and subsequently removed from rate base, thereby ensuring rate base neutrality for tax rate changes. The Company would follow the process described above to remeasure ADIT balances (increase or decrease) due to any future income tax rate change.
- <u>C</u> Reflects the end of 2017 balance, as reflected on FERC Form No. 1, pages 232 (Account 182.3) and 278 (Account 254)

<u>D</u> <u>The amortization periods shall be consistent with the following:</u>

Protected Property & Non-Property will be amortized using the Adjusted Rate Assumption Methodology (ARAM) Unprotected federal net operating loss will be amortized on a straight-line basis over ten years. Unprotected Property & Non-Property will be amortized on a straight-line basis over seven years.

E The amortization will occur through FERC income statement Accounts 410.1. and 411.1, retroactive to January 1, 2018 and starting in 2020.

- E Ending balance of year is the end of 2019 balance, as reflected on FERC Form No. 1, pages 232 (Account 182.3) and 278 (Account 254)
- <u>G</u> <u>Amount represent the cumulative gross Schedule M amount at the time of the revaluation due to a tax law change.</u>

### **36.3.1.2** Formula Rate Implementation Protocols

The formula rate template ("Template") and these Formula Rate Implementation Protocols ("Protocols") together comprise the filed rate ("Formula Rate") of NY Transco for transmission revenue requirement determinations under the ISO OATT. NY Transco shall follow the instructions specified in the Formula Rate to calculate annually its Net Adjusted Revenue Requirement, as set forth at page 1, line 5 of the Template ("Net Adjusted Revenue Requirement"). The Net Adjusted Revenue Requirement shall be determined for January 1 to December 31 of a given calendar year (the "Rate Year"). Information included in the Formula Rate Attachments shall identify project specific revenue requirements for each Approved NYTP set forth in Rate Schedule 13 of the ISO OATT. The Formula Rate shall become effective for recovery of NY Transco's Net Adjusted Revenue Requirement upon the effective date for incorporation into the ISO OATT through an appropriate filing with the Federal Energy Regulatory Commission ("FERC" or "Commission") under Section 205 of the Federal Power Act ("FPA").

### Section 1. Annual Projection

a. No later than September 30 preceding the first Rate Year, and each subsequent
Rate Year, NY Transco shall determine its projected Net Adjusted Revenue
Requirement for the upcoming Rate Year in accordance with NY Transco's
Formula Rate ("Annual Projection"). The Annual Projection shall include the
True-up Adjustment described and defined in Section 2 below, if applicable. NY
Transco shall cause an electronic version of the Annual Projection to be posted in
both a Portable Document Format and fully-functioning Excel file fully populated
with formulas intact at a publicly accessible location on ISO's internet website.

Such posting shall include (i) all inputs in sufficient detail to identify the components of NY Transco's projected Net Adjusted Revenue Requirement, and (ii) explanations of the bases for the projections and input data to demonstrate that each input to the formula rate is consistent with the requirements of the formula rate. If the date for making such posting of the Annual Projection should fall on a weekend or a holiday recognized by FERC, then the posting shall be made no later than the next business day. NY Transco shall electronically serve each Annual Projection upon the Service List.<sup>2</sup>[<sup>2</sup> As used in these protocols, "Service List" shall include but not be limited to (i) the email list of ISO OATT Transmission Customers maintained by the ISO; (ii) any state regulatory agency with rate jurisdiction over a public utility located within the ISO footprint; and (iii) any consumer advocate agency authorized by state law to review and contest the rates for any such public utility, provided such consumer advocate agency requests to be placed on the Service List and provides an e-mail address to NY Transco.]

b. If NY Transco makes changes in the Annual Projection for a given Rate Year, NY Transco shall cause such revised Annual Projection to be promptly posted at a publicly accessible location on the ISO internet website and shall electronically serve a link to the website upon the Service List. Changes posted prior to October 31 of the preceding Rate Year, or the next business day if October 31 is not a business day (or such later date as can be accommodated under the ISO's billing practices), shall be reflected in the Annual Projection for the Rate Year; changes

posted after that date will be reflected, as appropriate, in the True-up Adjustment for the Rate Year.

c. The Annual Projection, including the True-Up Adjustment, for each Rate Year shall be subject to review, challenge, true-up and refunds or surcharges with interest, to the extent and in the manner provided in these Protocols.

### Section 2. True-up Adjustment

NY Transco will calculate the amount of under- or over-collection of its actual Net Revenue Requirement, as set forth at page 1, line 3 of the Template during the preceding Rate Year ("True-up Adjustment") after the FERC Form No. 1 data for that Rate Year has been filed with the Commission. The True-up Adjustment shall be the sum of components a and b, determined in the following manner:

a. NY Transco's projected Net Revenue Requirement collected during the previous Rate Year<sup>3</sup>[<sup>3</sup> If the initial year of this rate schedule is a partial year, the initial projected Net Revenue Requirement will be divided by the number of months the Formula Rate is in effect to calculate the monthly projected cost of service to be collected each month of the first year. Similarly, the actual Net Revenue Requirement will be divided by the number of months the rate is in effect to calculate the actual Net Revenue Requirement of the first year. Similarly, the actual Net Revenue Requirement will be divided by the number of months the rate is in effect to calculate the actual cost of service to be collected each month of the first year. The first True-up Adjustment will compare the projected Net Revenue Requirement billed and the actual Net Revenue Requirement for that initial Rate Year.] will be compared to NY Transco's actual Net Revenue Requirement for the previous Rate Year calculated in accordance with NY Transco's Formula Rate and based upon (i) NY Transco's FERC Form No. 1 for that same Rate Year, (ii)

any FERC orders specifically applicable to NY Transco's calculation of its annual revenue requirement, (iii) the books and records of NY Transco (which shall be maintained consistent with the FERC Uniform System of Accounts ("USofA")), (iv) FERC accounting policies and practices applicable to the calculation of annual revenue requirements under formula rates, and (v) any aspects of the ISO OATT and other governing documents that apply to the calculation of annual revenue requirements under individual transmission owner formula rates, to determine any over- or under-recovery ("True-up Adjustment Over/Under Recovery"). NY Transco will include a variance analysis of, at minimum, actual revenue requirement components of rate base, operating and maintenance expenses, depreciation and amortization expense, taxes, return on rate base, and revenue credits as compared to the corresponding components in the projected revenue requirement that was calculated for the prior Rate Year with an explanation of all changes.

 Interest on any True-up Adjustment Over/Under Recovery of the actual Net Revenue Requirement shall be calculated in accordance with the Formula Rate Attachment 7a.

### Section 3. Annual Update

a. On or before June 30 following each Rate Year, NY Transco shall calculate its actual Net Adjusted Revenue Requirement, including the True-up Adjustment as described in Section 2 ("Annual Update") for such Rate Year, and shall cause such Annual Update to be posted, in both a Portable Document Format and fully-functioning Excel format containing the populated template with formula intact

for that year's update, at a publicly accessible location on the ISO internet website, and electronically serve a link to the website upon the Service List. In addition, the Annual Update shall be contemporaneously submitted as an informational filing with the FERC.

- If the date for making the Annual Update posting should fall on a weekend or a holiday recognized by the FERC, then the posting shall be due on the next business day.
- c. The date on which the last of the events listed in Section 3.a or 3.b occurs shall be that year's "Publication Date." Any delay past the date on which the last of the events listed in Section 3.a or 3.b occurs shall result in an equivalent extension of time for the submission of information requests and challenges, as described in Sections 4 and 5 below.
- d. Together with the posting of the Annual Update, NY Transco shall cause to be posted on the ISO website the time, date and location for a stakeholder meeting including but not limited to (i) any Eligible Customer under the ISO OATT; (ii) any regulatory agency with rate jurisdiction over a public utility located within the ISO footprint; (iii) any consumer advocate authorized by state law to review and contest the rates for any such public utility, or (iv) any party with standing under FPA Section 205 or 206 (collectively, "Interested Persons") in order for NY Transco to explain its Annual Update and to provide Interested Persons an opportunity to seek information and clarifications regarding the Annual Update ("Stakeholder Meeting"). NY Transco shall accommodate interested parties that wish to participate in the Stakeholder Meeting via teleconference or webinar. The

Stakeholder Meeting shall be held no less than twenty (20) business days and no more than thirty (30) business days after June 30.

- e. The Annual Update for the Rate Year:
- (i) Shall provide, via the Formula Rate worksheets, sufficiently detailed supporting documentation for data (and all adjustments thereto or allocations thereof) used in the Formula Rate that are not stated in the FERC Form No. 1 to enable any interested party to replicate the calculation of the Formula Rate.<sup>4</sup>[<sup>4</sup> It is the intent of the Formula Rate, including the supporting explanations and allocations described therein, that each input to the Formula Rate for purposes of determining the actual Net Adjusted Revenue Requirement for a given Rate Year will be either taken directly from the FERC Form No. 1 or reconcilable to the FERC Form No. 1 by the application of clearly identified and supported information. If the referenced from is superseded, the successor form(s) shall be utilized and supplemented as necessary to provide equivalent information as that provided in the discontinued, equivalent information as that provided in the discontinue form shall be utilized.]
- (ii) Shall provide supporting documentation and workpapers for the data used in the Annual Update that are not otherwise available in the FERC Form No. 1, including all adjustments made to the FERC Form No. 1 data in determining formula inputs.
- (iii) Shall include a variance analysis of, at minimum, actual revenue requirement components of rate base, operating and maintenance expenses, depreciation and amortization expense, taxes, return on rate base, and revenue credits as compared

to the corresponding components in the projected revenue requirement that was calculated for the prior Annual Update with an explanation of changes.

(iv) Shall provide notice and a narrative summary of all changes in NY Transco's accounting policies and practices from those in effect for the calendar year upon which the immediately preceding Annual Update was based that affect the Formula Rate or calculation of the Annual Update ("Accounting Change(s)"). Accounting Changes may, among other things, include: (1) the initial implementation of an accounting standard or policy, (2) the initial implementation of accounting practices for unusual or unconventional items where FERC has not provided specific accounting direction, (3) corrections of mistakes and prior period adjustments,<sup>5</sup><sup>5</sup> For purposes of these Protocols, "mistakes" shall mean errors or omissions regarding the values inputted into the Formula Rate template, such as, but not limited to, arithmetic and other inadvertent computational errors, erroneous Form No. 1 references, or the like. Mistakes shall not include matters involving exercise of judgment or substantive differences of opinion regarding the derivation of an input that is more properly the subject of the annual review process.] (4) the implementation of new estimation methods or policies that change prior estimates, and (5) changes to income tax elections. Such notice shall also include (1) those changes that could impact the Formula Rate or the calculations under the Formula Rate within the next three years; and (2) any changes in the ISO OATT from the provisions of the ISO OATT in effect during the calendar year upon which the most recent Net Revenue Requirement was

based and that could impact the Formula Rate or the calculations under the Formula Rate within the next three years.

- (v) Shall be subject to review and challenge in accordance with the procedures set forth in Sections 4, 5, and 6 of these Protocols.
- (vi) Shall be subject to review and challenge in accordance with the procedures set forth in these Protocols with respect to the prudence of any costs and expenditures included for recovery in the Annual Update; provided, however, that nothing in these Protocols is intended to modify the Commission's applicable precedent with respect to the burden of going forward or burden of proof under formula rates in such prudence challenges; and
- (vii) Shall not seek to modify the Formula Rate and shall not be subject to challenge by any Interested Person seeking to modify the Formula Rate (*i.e.*, any modifications to the Formula Rate will require, as applicable, an FPA Section 205 or Section 206 filing or initiation of a Section 206 investigation).
- (viii) Shall provide support for any deferred income tax account balances, including any Statement of Financial Accounting Standard Nos. 106 and 109 Adjustments.
- (ix) Shall identify and provide support for any costs and expenses related to any merger or acquisition of a jurisdictional facility (including, but not limited to, acquisition premiums and goodwill) that have been included in the Annual Update, including a citation to the FERC order approving the recovery of such costs and expenses; otherwise, any such costs that have been reported in the FERC Form No. 1 must be deducted from the costs to be recovered in the Annual Update.

- (x) Shall identify any asset retirement obligations ("ARO") included in the Annual Update, including a citation to the FERC order approving recovery of the ARO; otherwise, any such items reported in the FERC Form No. 1 must be deducted from the costs to be recovered in the Annual Update.
- (xi) Shall identify the specific amounts included in the annual Update related to each transmission incentive project, a citation to the proceeding in which FERC granted the incentive, and provide a derivation of the value for each project.
- (xii) Shall include a worksheet listing all the errors and corrections agreed to by NY
   Transco and any interested parties, or ordered by FERC, related to the previous
   Rate Year that have been incorporated into the current Annual Update.
- f. The following Formula Rate inputs shall be stated values to be used in the Formula Rate until changed pursuant to an FPA Section 205 or 206 proceeding:
  (i) rate of return on common equity ("ROE"); (ii) "Post-Employment Benefits other than Pensions" pursuant to Statement of Financial Accounting Standards No. 106, Employers' Accounting for Postretirement Benefits Other Than Pensions ("PBOP") charges; and (iii) the depreciation and/or amortization rates as set forth in Attachment 9 to the Formula Rate template. No changes may be made to the ROE, capital structure, PBOP expenses, or depreciation and/or amortization rates absent a filing under Sections 205 or 206 of the Federal Power Act.
- g. Example Timeline for 2015 Annual Update:

On or before September 30 of the first year, NY Transco will determine the projected Net Adjusted Revenue Requirement for the second year, which is expected to be the first year that costs are recovered from ISO customers under the Formula Rate. NY Transco will post the Annual Projection for the second Rate Year in accordance with Section 1 above. NY Transco will not determine a True-up Adjustment or post an Annual Update on August 1 of the second year if no costs have been recovered under the Formula Rate during the first year. On or before September 30 of the second year, NY Transco will post the Annual Projection for the third Rate Year. On or before August 1 of the third year, NY Transco will post its first Annual Update, consisting of the True-up Adjustment for the second Rate Year determined pursuant to Section 2 above. Such True-up Adjustment will be reflected in the Annual Projection of the Net Adjusted Revenue Requirement for the fourth Rate Year posted on or before September 30 of the third year. The Annual Update posted August 1 of the third year will be subject to the customer review and challenge procedures described in Sections 4, 5, and 6 of these Protocols.

### Section 4. Annual Review Procedures

Each Annual Update shall be subject to the following review procedures ("Annual Review Procedures"):

a. Interested Persons shall have up to the latest of one hundred fifty (150) calendar days after the Publication Date, thirty (30) calendar days after the receipt of all responses to timely submitted information requests (unless such period is extended with the written consent of NY Transco), or thirty (30) calendar days after resolution of a dispute that does not result in the production of additional information ("Review Period"), to review the calculations and to notify NY Transco in writing of any specific challenges, including but not limited to challenges related to Accounting Changes and to the Annual Update ("Preliminary Challenge"). Interested persons may challenge through a Preliminary Challenge or a Formal Challenge: (1) whether NY Transco has properly calculated the Annual Update under review (including any corrections pursuant to Section 6); (ii) whether the costs included in the Annual Update are properly recordable and recorded, prudent, reasonable, and incurred according to appropriate procurement methods and cost control methodologies and otherwise consistent with NY Transco's accounting policies, practices and procedures consistent with the USofA; (iii) whether the input data used in the Annual Update are accurate and correctly used in the Formula Rate; (iv) the effect of Accounting Changes; and (v) whether the Formula Rate has been applied according to its terms, including the procedures in these Protocols. NY Transco shall promptly cause to be posted all Preliminary Challenges at a publicly accessible location on the ISO internet website and a link to the website will be electronically served upon the Service List. Any Formal Challenges are to be filed in the NY Transco's informational filing dockets.

NY Transco shall respond in writing to a Preliminary Challenge within twenty (20) business days of receipt, and its response shall notify the challenging party of the extent to which NY Transco agrees or disagrees with the challenge. If NY Transco disagrees with the Preliminary Challenge, its response shall include supporting documentation. NY Transco shall promptly cause to be posted responses to all Preliminary Challenges at a publicly accessible location on the ISO internet website and a link to the website will be electronically served upon the Service List.

- b. Interested Persons shall have up to one hundred twenty (120) calendar days after each annual Publication Date (unless such period is extended with the written consent of NY Transco) to serve reasonable information requests on NY Transco. Information requests shall be limited to what is necessary to determine if: (i) NY Transco has properly calculated the Annual Update under review (including any corrections pursuant to Section 6); (ii) the costs included in the Annual Update are properly recordable and recorded, reasonable, prudent, and incurred according to appropriate procurement methods and cost control methodologies and otherwise consistent with NY Transco's accounting policies, practices and procedures consistent with the USofA; (iii) the input data used in the Annual Update are accurate and correctly used in the Formula Rate; (iv) the effect of Accounting Changes; (v) the Formula Rate has been applied according to its terms, including the procedures in these Protocols; and (vi) any other information that may reasonably have substantive effect on the calculation of the revenue requirement pursuant to the Formula Rate. NY Transco shall cause any information requests received to be posted at a publicly accessible location on the ISO internet website and shall electronically serve a link to the website upon the Service List. The information and document requests shall not otherwise be directed to ascertaining whether the formula rate is just and reasonable.
- c. NY Transco shall make a good faith effort to respond to information requests pertaining to the Annual Update within ten (10) business days of receipt of such

requests. In the event an information request is not provided within 10 business days, the parties will mutually agree on an extension of the Review Period.

To the extent NY Transco and any Interested Person(s) are unable to resolve disputes related to information requests submitted in accordance with these Annual Review Procedures, NY Transco or any Interested Person may petition the FERC to appoint an Administrative Law Judge as a discovery master to resolve the discovery dispute(s) in accordance with these Protocols and consistent with the FERC's discovery rules. NY Transco shall not clam that responses to information and document requests provided pursuant to these protocols are subject to any settlement privilege, in any subsequent FERC proceeding addressing NY Transco's Annual True-Up or Projected Net Revenue Requirement.

- d. Failure to pursue an issue through a Preliminary Challenges or to otherwise lodge a Formal Challenge regarding any issue as to a given Annual Update only bars pursuit of such issue with respect to that Annual Update, and in no event shall bar pursuit of such issue or the lodging of a Formal Challenge as to such issue as it relates to a subsequent Annual Update.
- e. If a change made by NY Transco to its accounting policies, practices or procedures, or their application to the Formula Rate, pursuant to Section 3(e)(iv) of these Protocols is found by the FERC to be unjust, unreasonable, and/or unduly discriminatory or preferential, then the calculation of the charges to be assessed during the Rate Year then under review, and the charges to be assessed during any subsequent Rate Years, including any True-up Adjustments, shall not include

such change, but shall include any lawful remedy that may be prescribed by FERC to ensure that the Formula Rate continues to operate in a manner that is just, reasonable, and not unduly discriminatory or preferential.

### Section 5. Resolution of Challenges

- a. NY Transco shall appoint a senior representative to attempt to resolve any Preliminary Challenge. If NY Transco and any Interested Person have not resolved any Preliminary Challenge to the Annual Update within sixty (60) calendar days after the end of the Review Period (unless such period is extended with the written consent of NY Transco to continue efforts to resolve the Preliminary Challenge), such Interested Person may, within thirty (30) calendar days thereafter, file a challenge with the FERC ("Formal Challenge"), which shall be served on NY Transco by electronic service on the date of such filing. Subject to any applicable confidentiality and Critical Energy Infrastructure Information restrictions, all information and correspondence produced by NY Transco pursuant to these Protocols may be included in any Formal Challenge or other FERC proceeding relating to the Formula Rate. Failure to raise an issue in a Preliminary Challenge shall not bar an Interested Person from raising that issue in a Formal Challenge.
- Any response by NY Transco to a Formal Challenge must be submitted to the FERC within thirty (30) calendar days of the date of the filing of the Formal Challenge, and NY Transco shall serve on the filing party(ies) and the Service List by electronic service on the date of such filing.

- c. In any proceeding concerning a given year's Annual Update (including corrections) or Accounting Change(s), NY Transco shall bear the burden, consistent with Section 205 of the Federal Power Act, of proving that it has correctly applied the terms of the Formula Rate consistent with these Protocols. Nothing herein is intended to alter the burdens applied by FERC with respect to prudence challenges.
- d. Except as specifically provided herein, nothing herein shall be deemed to limit in any way the right of NY Transco to file unilaterally, pursuant to Section 205 of the FPA and the regulations thereunder, an application seeking changes to the Formula Rate or to any of the stated value inputs requiring a Section 205 filing under these Protocols (including, but not limited to, ROE, depreciation and amortization rates, and PBOPs), or the right of any other party or the Commission to seek such changes pursuant to Section 206 of the FPA and the regulations thereunder.
- e. NY Transco may, at its discretion and at a time of its choosing, make a limited filing pursuant to Section 205 to modify stated values in the Formula Rate for amortization and depreciation rates, or PBOP rates. The sole issue in any such limited Section 205 proceeding shall be whether such proposed change(s) is just and reasonable, and it shall not address other aspects of the Formula Rate.

### Section 6. Changes to Annual Updates

If NY Transco determines or concedes that corrections to the Annual Update are required, whether under Sections 4 or 5 of these Protocols, including but not limited to those requiring corrections to its FERC Form No. 1, or input data used for a Rate Year that would have affected the Annual Update for that Rate Year, NY Transco shall promptly notify the Service List, file a correction to the Annual Update with the FERC as an amended informational filing, and cause such information to be posted at a publicly accessible location on the ISO internet website. Such corrections shall be subject to review at the time they are made and shall be reflected in the next Annual Update, with interest. A corrected posting shall reset the deadlines under Section 4 and 5 of the Protocols for Interested Person review and the revised dates shall run from the posting date(s) for each of the corrections. The scope of review shall be limited to the aspects of the Formula Rate affected by the corrections. Interest on any over- or underrecovery due to corrections for preceding True-up Adjustments shall be calculated monthly on such over- or under-recovery from January 1 of the corrected Rate Year through December 31 of the Rate Year in which such over- or under-recovery is reflected ("Correction Period"). The applicable monthly interest rates for the Correction Period for an over-recovery shall be determined in accordance with the Formula Rate true-up worksheet divided by twelve (12) for each month from the beginning of the Correction Period through December 31 of the Rate Year immediately preceding the Rate Year in which such over-recovery is reflected. The applicable monthly interest rates for the Correction Period for an under-recovery shall be the annual interest rate determined in accordance 18 C.F.R § 35.19a divided by twelve (12) for each month from the beginning of the Correction Period through December 31 of the Rate Year immediately preceding the Rate Year in which such under-recovery is reflected.

### Section 7. Construction Work in Progress

 Accounting. For each transmission project for which NY Transco has been authorized by a Commission order to include Construction Work in Progress ("CWIP") in transmission rate base ("CWIP Project"), NY Transco shall use the following accounting procedures to ensure that it does not recover an Allowance for Funds Used During Construction ("AFUDC") for such project.

- (i) NY Transco shall assign each CWIP Project a unique Funding Project Number ("FPN") for internal cost tracking purposes. For a CWIP Project for which the NY Transco is recovering less than 100% of CWIP in rate base, two FPNs will be assigned, one reflecting the CWIP balance in rate base and the other reflecting the balancing accruing AFUDC. NY Transco will assign FPNs in such a way that an Interested Person can identify that the balances are associated with the same project.
- (ii) NY Transco shall record actual construction costs to each FPN through work orders that are coded to correspond to the FPN for each CWIP Project. Such work orders shall be segregated from work orders for transmission projects for which the Commission has not authorized NY Transco to include CWIP in rate base.
- (iii) For each CWIP Project for which NY Transco is allowed to include 100% of CWIP in rate base, NY Transco shall ensure that no AFUDC will be accrued under the associated FPN.
- (iv) For each CWIP Project, NY Transco shall prepare monthly work order summaries of costs incurred under the associated FPN. These summaries shall show monthly additions to CWIP and plant in service and shall correspond to amounts recorded in NY Transco's FERC Form No. 1. NY Transco shall use these summaries as data inputs into the Annual Update calculated pursuant to Section 3 and shall

make such work order summaries available upon request pursuant to the review procedures of Section 4.

- (v) When a CWIP Project is, or portion thereof, is placed into service, NY Transco shall deduct from total CWIP the accumulated charges for work orders under the FPN for that project, or portion thereof. The purpose of this control process is to ensure that expenditures are not double counted as both CWIP and as additions to plant.
- (vi) For transmission projects for which the Commission has not authorized NY Transco to include CWIP in rate base, NY Transco shall record AFUDC to be applied to CWIP and capitalized when the project is placed into service.
- b. *Annual Reporting*. For each CWIP Project, NY Transco shall file a report with the Commission at the time of NY Transco's Annual Update that shall include the following information concerning each such project:
- (i) the actual amount of CWIP recorded for each project;
- (ii) any amounts recorded in related FERC accounts or subaccounts, such as AFUDC and regulatory liability;
- (iii) the resulting effect of CWIP on the revenue requirement;
- (iv) a statement of the current status of each project; and the estimated in-service date for each project.